On turf, on ornamentals, on edible fruit trees...

EAGLE is the only fungicide you need.



EAGLE® one of the best systemic fungicides available for turf and ornamentals, now is labeled for edible fruit trees.

EAGLE controls important turf diseases like Brown Patch and Spring Dead Spot, as well as ornamental diseases like Powdery Mildew, Scab, Rust and Leaf Spot.

EAGLE has been tested on popular landscape ornamental plants, and is labeled for use on over 100 species, including crabapples, dogwood, roses, apples, apricots, cherries, peaches, plums, and grapes. Now a single, cost-effective product controls disease on turf, ornamentals and backyard fruit trees.

EAGLE fungicide. The one and only.



Agricultural Chemicals Department 100 Independence Mall West / Philadelphia, PA 19106 1-800-987-0467 / www.rohmhaas.com

INTRODUCING



The all-new Hustler™ Hydro WalkBehind will give your operators every ergonomic advantage. It will keep them comfortable and productive longer than any other walk-behind mower. It will make your operation more productive and more profitable.



The Hustler Hydro WalkBehind will cut more grass, in less time, with less effort. Long term, it will cut more grass, over more mowing seasons, with less maintenance. It was built to finish first. And last.

Instant, on-demand. variable speed control, forward and reverse.

> 18"x8.00" turf-tread drive tires, the largest on any walk-behind anywhere, for a smoother ride, better flotation, and reduced psi.

> > IMINATES THE NEED FOR STRING TRIMMERS

Sealed bearings guaranteed for life.

Heaviest deck spindle on any walk-behind.



A deck 33% stronger than any competitor's.

A wide stance for enhanced stability on slopes

No numbness. No cramping. No more blisters. Hustler's patented H-Bar" steering means no cramped forearms, no more numbed fingers. No speed levers to frustrate productivity. Just twist the H-Bar, and go. True zero-degree, counter-rotational turning.



EASY TO LEARN: training time measured in minutes. EASY TO OPERATE: beats pistol grips hands down. MORE PRODUCTIVE: effortless control for easy trimming.

SAFER: fully intuitive, firm grasp of controls throughout the mowing process.

1-800-395-4757

EXCEL INDUSTRIES, INC. | HESSTON, KS 67062

www.excelhustler.com

Out Hustle all the rest

Circle No. 136 on Reader Inquiry Card

Im reports

Mower madness

New designs in walk-behinds

BY CURT HARLER/
CONTRIBUTING EDITOR
Next month is time to celebrate Landscape Management's
May Mower Month. The first lawn mower was patented on
May 9, 1899. Today, the world of walk-behind mowers ranges from 20-in. hand-pushed units to ground-covering self-propelled workhorses with transmissions and independent hand brakes. Both can be found on the typical landscaper's truck.

As the old adage reminds us, the key to getting the most out of a walk-behind unit is not to send a boy to do a man's job — or vice-versa. Out in the field crew members, especially the newer ones, tend to use the big units for every job. They are more impressive to use and, being self-propelled, go faster and take less effort. However,

BLACK ROCK 800/314-8984

Black Rock Mfg., Louisville, KY assembles mowers with quality components like the Peerless heavy-duty five-speed transmission and decks of 7-gauge steel. Three hydrostatic drive models come in 48-, 52- and 61-in. widths. Choose from a 14-hp OHV Kawasaki or 17-hp Twin OHV engine. Dual reservoirs with filters to eliminate cross-contamination, cold start, flexible 2-piece deck and frame are standard. Top

they also have a disturbing tendency to eat bedding plants and miss tight areas close to buildings, headstones, or trees.

On the other hand, it's a real waste of time to use a small walk-behind or trim mower on any sizable area of turfgrass.

While this may seem obvious to a manager with 10 year's experience, it's quite common to see workers using the wrong tool on a job site. Especially early in the season, instruct or remind the crews to tailor the size of the mower to the size of the job. The result will be lower fuel expenses, more efficient use of labor and fewer customer complaints.

ground speed is 8.5 mph. Circle #263

FERRIS INDUSTRIES 800/933-6175

www.ferrisindustries.com

The HydroWalk DD from Ferris Industries, Munnsville, NY, features dual unitized Eaton hydros for zero-turn mobility and faster mowing. These transmissions are backed with a 3-year warranty, on top of the full 2-year machine warranty. The HydroWalk has a wide, low stance for top traction



What to look for

- ► Height adjustability of deck/blades
- ► Easy grip on throttle handles
- ► Safety features like auto-shutoff
- ► A sizable fuel tank
- ► How easy is it to start?

lm reports

and stability. Large, 18-in. drive tires give good traction in adverse conditions. Deck options include 48-, 52- or 61-in. The SD comes with 36-or 48-in. decks.

Circle #264

ENCORE MANUFACTURING 800/467-4255

www.encoreequipment.com

The Hydro Pro line from Encore Manufacturing Co., Beatrice, NB, is designed to work all day with its hydrostatic drive and large fuel tank. Units come in cutting widths from 36 in. to 60 in. Tough, 7-gauge wear strips and steel support channels assure that the mower can stand up to commercial use. Engine choices include 14-hp and 19-hp models.

Circle #265

EXCEL 800/395-4757

www.excelhustler.co

The Hustler Hydro walk behind from Excel Industries, Hesston, KS, eliminates the need for



Hustler

trimming with H-Bar steering. All functions – speed, forward/reverse, turning, breaking – are controlled with one handlebar. Unit comes with 37-, 48- or 54-in. full floating deck and is powered by either a 15-hp or a 17-hp Kawasaki engine. Mowers have the largest standard tires in the industry.

Circle #266

GREAT DANE 704/846-6617

The Gateway dual-hydro walk-behind from Great Dane, Sellersburg, IN, is 36-in. wide to scoot through gates with the wing up and a full 52-in. wide with wing deployed. It comes with a 17-hp Kawasaki or 18-hp Kohler E/S engine, and moves at seven mph forward and 2.5 in reverse. Designed for curb edge mowing, cutting under pine tree limbs and other jobs requiring maneuverability, both have 5-gal. fuel

tanks to keep going all day. Circle #267

EXMARK 402/223-6300

www.exmark.com

The Metro walk-behind from Exmark Mfg. Co., Beatrice, NE, combines the 32-, 36- or 48in. TriVantage deck with dependable, geardrive traction. A new 15-hp. Kawasaki V-twin



Exmark

engine runs smoother and with less vibration than single-cylinder engines. Drive belts can be changed without tools, and light grip tension, height-adjustable handle and easy-to-reach padded knee shifter increase operator comfort.

Circle #268

HONDA 678/339-2600

www.honda.com

The new HRC7113TXA TruGear mower from American Honda Motor Co., Alpharetta, GA, comes in two versions: the 36- and 48-in. Both are powered by a Honda 13-hp OHV engine with oil filter and feature a transistorized magneto ignition. Mowers allow seven positions on the deck from 1.5 in. to 4.5 inches. They have a gear mesh transmission with ball-bearing supported axles with four forward and one reverse speed. Mowers come standard with hour meter.

Circle #269

HOWARD PRICE 314/532-7000

The Turf Blazer from Howard Price, Chesterfield, MO, has an easy-to-remove deck cover and double-wide traction belt for extra grip in wet conditions. Deck is 7-gauge on the side, 10-gauge top. The 32- and 36-in. models handle tight areas, while the 48- and 52-in. ones handle flat-out mowing production, allowing one person to cut over 18 acres a day. Fingertip control of each wheel brake gives maximum control.

Circle #270

JOHN DEERE 800/537-8233

www.deere.com

Several enhancements to the 14-hp HD45 and 17-hp HD75 make them easier to use. John-Deere, Research Triangle Park, NC, equips



John Deere

them with an OHV 4-cycle gas engine, pressurized lubrication and an oil filter for durability. Electric start is standard on the 75; optional on the 45. Choose from a 10-gauge 36-in., or the 11-gauge steel 38- and 54-in. mower decks. Cutting height is adjusted without tools using spring-loaded quick-pull pins. Adjustable rear gauge wheels to eliminate scalping are standard on many decks.

Circle #271

LAWN-BOY 800/525-0059

The 21-in. commercial mower from Toro's Lawn-Boy division, Bloomington, MN, is available in the HP push model with a Dura-Force 6.5-hp commercial two-cycle engine with side discharge, or in the SP version with a 3-speed self-propelled version. At 4.25 quarts, unit has industry's biggest fuel tank.

Circle #272

continued on page 76

CHOICE CUTS (USDC APPROVED)



GO AHEAD, FEEL FREE TO CHOOSE

Now more than ever you need to keep your options open as to what equipment you use and how much it costs you. Dixie Chopper can help by giving you the freedom of choice. Take your pick of a 42" or 50" cut with a 19 horsepower Kawasaki engine, the price is the same. All Dixie Chopper machines have a lifetime warranty on the frame and front caster bearings along with an available five year extended drive train warranty. You also get our promise of being the best mower available for the combination of Price, Performance, and Reliability, along with our 30 day money back guarantee. If within 30 days of purchasing your new Dixie Chopper you find another machine of equal cut and horsepower that will outperform your Dixie Chopper for production mowing, we'll gladly refund your money.

Kawasaki is a registered trademark of Kawasaki Motor Corp. Dixie Chopper is a registered trademark of Magic Circle Corporation and may not be used without permission. Pricing shown above is for models LX1901-42 and X1901-50 only. Model X1901-50 pictured. Extended drive train warranty available at additional cost. Prices subject to change without notice. Copyright 1999. All rights reserved.

DIXIE CHOPPER

The World's Fastest Lawn Mower www.dixiechopper.com 800-233-7596

lm reports

continued from page 74

HUSQVARNA 800/HUSKY62

www.husqvarna.com

Built for the punishment of everyday commercial use, the 600 mower from Husqvarna,



Husqvarna

Charlotte, NC, is powered by a 6-hp Robin OHV engine. Self-propelled model has a variable drive allowing for speeds to 4 mph. The 21-in., rolled-under lip deck offers superior airflow for bagging and added strength. Rear bagger handles up to 2.5 bushels of clippings. Cut heights range to 3.5 in. in four positions. Circle #273

LESCO 800/321-5325

Lesco Inc. Rocky River, OH, updated its fabricated rotary mowers, enhancing features for



Lesco

the commercial cutter. All mowers will be powered by Kawasaki engines ranging from the 15hp single-cylinder OHV to the 21-hp twin cylinder OHV. Units come with 36-, 48- and 52-in. hydro drives, each with dual hydro pumps and drive motors allowing for true zero-radius turns. Twin ground-speed control levers allow on-the-go adjustment to ensure straight-line tracking and excellent hillside control. All come with 5-gallon fuel tanks.

Circle #274

MTD PRO 877/MTD-PRO1

www.mtdpro.com

The DH-1648 from MTD Pro, Cleveland, OH, is a 16-hp recoil-start mower with a 48-in. deck.



MTD Pro

Unit has three blades and a deck which adjusts from 2 in. to 4 in. Comes standard with dual hydro transmission, drum brakes and high-end tires on front and back. The 5-gal. fuel tank keeps this machine running all day.

Circle #275

RICH MANUFACTURING 765/436-2744



Rich Manufacturing

Get two mowers in one: the Convertible line from Rich Manufacturing, Thorntown, IN, works as a hydro walk-behind and as a zeroturn rider. Three models offer a 17-hp Kawasaki FH500 V-twin, a 20-hp Kohler CV20 V-twin or a 25-hp Kohler CV25 V-twin with oil cooler. The 10-gauge steel decks, with reinforcement plate on the front for durability come in 48-, 52- and 61-in. sizes.

Circle #276

SCAG POWER EQUIPMENT 920/387-0100

www.scag.com

New from Scag, Mayville, WI, is the Ultimate hydro walk-behind, with a floating cutter deck



Scag Power Equipment

and heights adjustable in the field to 4.5 in. without tools. Self-adjusting, spring-loaded idler pulleys save time, effort and repair costs by keeping belts in perfect adjustment. Operator control levers increase productivity and comfort with less hand-grip reach and lighter spring tension. A 36-in. deck and 15-hp Kohler model or a 48-in. deck and 17-hp Kawasaki model are offered.

Circle #277

SNAPPER 770/957-9141

www.snapper.com

Handle big jobs with the Pro Hydro SPLH140KWE from Snapper, McDonough,




Snapper

GA. Comes standard with a Kawasaki 14-hp OH engine, with other size engines are available to 22 hp. Full floating steel deck ranges continued on page 79



Rotary Club.



(We start promptly at sunup.)

Wrap your fists around the heavy-duty line trimmer that's as quick-starting and hardworking as you are. Day in, day out John Deere trimmers start early and run as long and hard as the job demands.

The reason for such superior sunrise to sunset performance is our M-Series engines.

Official Golf Course Equipment Supplier



With a rotary-valve carburetor, these terrific little engines mix fuel more efficiently, start faster, and handle heat better than butterflyvalve carbs found on many other brands. And our ignition coil is warrantied for life – both parts and labor.

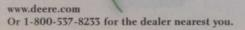
John Deere M-Series engines are smoother running, too. They're more comfortable to operate due to a larger crankshaft counterweight, machined knock pins, and vibrationisolated clutch housing.

For durability, the connecting rod has heavyduty bearings and is wafered for excellent lubrication and heat dissipation.

Pick up an M-Series-powered trimmer today. Available only from your John Deere dealer.

Circle No. 139 on Reader Inquiry Card

NOTHING RUNS LIKE A DEERE®









WIN A WEEKEND FOR TWO AT THE JOHN DEERE CLASSIC BY JOINING THE EVERGREEN FOUNDATION

Join the Evergreen Foundation (EF) today and become eligible for a prize drawing in June. The winner receives a Weekend for Two at the John Deere Classic PGA Golf Tournament in July, including transportation to Moline, III., and VIP treatment.


Your membership fee of \$100 is a contribution that will help the EF create a national greenway system while fostering a greater appreciation for green spaces and building bridges to the Green Movement. You can help by becoming a member in the year 2000. Complete the membership application below and fax it today. The Evergreen Foundation is a 501c3 non-profit association. FEI Number: 58-1816832. Contributions are tax deductible.

For more information about the EF, check our web site: www.evergreenfoundation.com, e-mail the EF at evergreenfound@aol.com, phone toll free 877-758-4835 or fax 612/758-5813. Send correspondence to: Den Gardner, Development Director, Evergreen Foundation, 120 W. Main St., PO Box 156, New Prague, MN 56071.

SIMPLY FAX OR MAIL BY MAY 31, 2000, AND YOU'RE IN THE DRAWING.

NAME:		COMPANY (if applicable):	
CITY:		STATE:	ZIP CODE:
PHONE:	FAX:	E-MAIL:	@
TYPE OF MEMBERSHIP (Plea	se check appropriate line)		
Green Backer Individua (Membership fee is \$100	I membership (includes full eligibility annually)	for foundation promotions)	
products, etc., from Green	n Industry companies, non-profit as		de labor/time, supplies,
Green Promoter Media	and other companies offering in-kin	d communications services.	
I WISH TO PAY MY EVERGREI	EN FOUNDATION DUES WITH:		
A check payable to the Eve	ergreen Foundation		
Mastercard or VISA, Card	#:		Exp. Date: Month/
Mailing Address for Credit Card	: Name:	calm by thought and the Rem	
Address:	City:	State	e Zip
Signature:			

SUPPORT THE GREEN INDUSTRY'S FOUNDATION, DO SOMETHING GOOD FOR THE U.S.A. AND BECOME ELIGIBLE TO WIN A GREAT PRIZE.







lm reports

continued from page 76

all the way from 36- to 61-in, versions. Fieldserviceable spindle assemblies make it possible for operators to rebuild the spindle assembly with standard tools while it is still mounted to the mower deck. Accutrac system provides on-the-go fingertip hydrostatic adjustment for tracking control with no tools required whatsoever.

Circle #278

SOLO 49-70-31-3010

www.solo-germany.com

The new Primo 553 SL made by Solo, Sindelfingen, Germany and distributed through local dealers is a self-propelled gas mower with electric start. Powered by a Honda-OHV 4-cycle engine, it generates 5.5 hp and cuts a 21-in. wide swath. Choose eight cutting heights for perfect match to any kind of conditions. Unit features metal wheels and a blade brake.

Circle #279

SWISHER 660-747-8650

www.swisherinc.com

Mow down those tight spaces with the 19-, 20- or 22-in. push mowers from Swisher, Warrensburg, MO. Lightweight, rust-proof aluminum cast frame makes handling easy. Each is available with a 3.75-hp Briggs and Stratton engine, with upgrades available. Steel ballbearing wheels run longer.

Circle #280

TORO 800/476-9673

www.toro.com

The ProLine 32-, 36-, 37-, 44- and 52-in. Floating Deck midsize mowers from Toro, Bloomington, MN, come with five engines: 15-hp and 17-hp Kawasaki Twin OHV: 13-hp and 15-hp Kohler Command PRO; or a 12.5-hp Kawasaki. The 36-, 44- and 52-in. decks are equipped with the exclusive Super Flow System. The 32and 37-in. Recycler mulching decks provide decreased vibration, reduced noise and increased



Toro

power to the blades for maximum productivity in even the toughest conditions. All have a forward ground speed of up to 6 mph.

Circle #281

People know Pueblo for its...



Snazzy Web Site? (www.pueblo.gsa.gov)



Famous Hot Salsa?

In Pueblo, the free government information is also hot. Spice up your life by dipping into the Consumer Information Center web site, www.pueblo.gsa.gov. Or calling toll-free 1-888-8 PUEBLO to order the free Catalog. Sorry, salsa not available through our web site or Catalog.



II.S. General Services Administration

"BIG BLUE BOOK"

is now updated daily on the Web. Display and Print Full - Text Labels and MSDSs

FREE

24 Hours a Day — 7 Days a Week!

Annual Premium Service

Become an Annual Subscriber to our Premium Service for Only \$50/Year and Have Access to

Our Complete Database:

- · Labels
- MSDSs
- · DOT
- · Mode of Action
- Supplemental Labels
- Worker Protection
- · SARA Title III
- Multi-Search Index
- Label Tank Mixes



www.bluebooktor.com



Your official plant protection information source.

T&OR. 2000 = Turf & **Ornamental** Reference

For Customer Service or Technical Support Call 1-800-544-7377.



It won't be coming back. But \$25 will.

Get \$25 back when you purchase just \$100 worth of SpectracidePRO.

And that's just the beginning. Because with programs and incentives from SpectracidePRO, you save all season long. We've created a complete line of pesticides, available only



at your nearby Home Depot, that bring together the convenience professionals want with the effectiveness they need. So you can stock up on the way to a job and kill without fear of callbacks. So buy now. Pocket 25 bucks. And buy on the fly all season long.





Call toll-free 1-877-SPECPRO to learn more about year-long savings.