BOOKSTORE

750 - TREE IDENTIFICATION by George Symonds
Pictorial reference to identifying Prictorial reference to identifying trees by checking leaves, buds, branches, fruit and bark. Like its sister publication. SHRUB IDENTIFICATION, popular and botanical names are listed with index tabs for easy reference.

760 - TREE MAINTENANCE by Pascal Pirone
The fourth edition of this guide for anyone involved in the care and treatment of trees. Special sections on tree abnormalities, diagnosing tree troubles, non-parasitic injuries and assessing the suitability of different trees. \$49.95

by Partyka, Joyner, Rimelspach, Carver Illustrates plant identification Illustrates plant identification characteristics. Organized in two basic sections: plant identification and plant disorders, this text utilizes 430 color photos, 430 line drawings and 45 black and white photos to simplify identification. \$32.50

405 - WOODY ORNAMENTALS

THE TREE **IDENTIFICATION** BOOK











345 - COST DATA FOR LANDSCAPE CONSTRUCTION 1988 Kathleen W. Kerr, Editor An updated unit cost data reference for designers and cost estimators.

Developed to fill the tremendous need for detailed landscape con-struction cost data. Laid out in easy-to-use CSI format. Annual.

300 - LANDSCAPE DESIGN: A PRACTICAL APPROACH

PRACTICAL APPROACH
by Leroy Hannebaum
Geared for the commercial designer/salesperson, this is a onestop guide to the landscape design
process. Covers the entire highly
competitive field including design
analysis techniques, pointers on
land forms, specialized business
landscaping methods, environmental design guidelines,
specifications, estimations,
bids. \$37.00

305 - LANDSCAPE MANAGEMENT by James R. Feucht and Jack D. Butler

Planting and Maintenance of Trees, Shrubs, and Turfgrasses. Describes the basic principles of cultural man-agement of installed landscapes. The important factors of plant rine important factors or plant growth, soils and fertilizers, im-proved planting techniques and new pruning techniques, integrated pest and disease management, and spray-equipment calibration and care are all featured. \$29.95

370 - LANDSCAPE OPERATIONS: MANAGEMENT, METHODS & MATERIALS

by Leroy Hannebaum
An in-depth examination that combines technical training in landscape science with methods of accounting, business management, marketing and sales. Discusses effective methods for performing lawn installations, landscape plant-ing and maintenance. Step-by-step accounting calculations are explained in simple terms. \$34.00

365 - LANDSCAPE PLANTS IN DESIGN

DESIGN
by Edward C. Martin
An annotated photographic guide to
the design qualities of ornamental
plants and their aesthetic and functional use in landscape designing.
Over 600 trees, shrubs, vines,
ground covers and turigrasses are
described in nontechnical language.
Over 1900 photographs. Provides a
basis for selecting the best plant
materials for any particular use in
landscape design. Contains detailed
indexes that provide guick reference to particular design qualities
and growing conditions. \$58.95

375 - RESIDENTIAL LANDSCAPES

Sta - residential candidates by Gregory M. Pierceall
An excellent reference for individuals involved in the design and development of plantings and constructed features for residential sites. Illustrations and actual residential dential case study examples are used to communicate graphic, planning and design concepts which are the focus of this text. \$41.00









565 - WEEDS by Walter Muenscher Second edition. Premier text for identification and basic natural history for weeds found in the continental United States and Cancontinental United States and Can ada. Ecological data on weed biology combined with excellent keys and plant descriptions make this an essential reference book. \$39.95

125 - SCIENTIFIC GUIDE TO PEST CONTROL OPERATIONS by Truman, Bennett, Butts Provides a sound basis for studying the technical aspects of pest control. Covers pesticides, safety, health and environmental concerns, equipment, flies and mosquitos, rats and mice birds and much rats and mice, birds and much more. \$35.00





500 - THE 1988 PESTICIDE

500 - THE 1988 PESTICIDE DIRECTORY
by Lori Thomson Harvey and W.T. Thomson
A Guide to Producers and Products, Regulators, Researchers and Associations in the United States. For the person who needs to know anything in the United States pesticide industry. Includes Basic Manufacturers and Formulators with their products, key personnel. with their products, key personnel, managers, district/regional offices and other pertinent information. For United States pesticide information in one place, this directory is a must \$75.00

Mail this coupon to:	Book Sales Edgell Communications One East First Street, Duluth, MN 55802			
Name	a (ting	has softing	era na III	est on andmi
Street Address	illy			cape spectime
P.O. Box Number	anu bii	and heart property.	200	
City/State/Zip				
Phone Number ()			
Purchase Order Nun	nber	N		
Signature	Date			
Please charge to my Visa, I	MasterCard or		circle one)	imount.
Please charge to my Visa, I Account Number	inens			
Account Number	inens	Expira	circle one) ation Date	White Oak
Account Number	ND TITLE	Expira	circle one) ation Date	White Oak
Account Number	ND TITLE	Expira	circle one) ation Date	White Oak
Account Number	ND TITLE	QUANTITY	PRICE	TOTAL PRICE
BOOK NUMBER A *Please add \$3.00 per of	ND TITLE	QUANTITY Output Outp	PRICE	White Oak

RESEARCH UPDATE

Oak: Shade tree with character

by Douglas Chapman, Dow Gardens

Quercus—a genera with one of the greatest geographic ranges—is the most important hardwood timber group in the United States. It should be one of the most important shade

tree genera in production.

Many of the individual species—such as red oak, scarlet oak and white oak—have native ranges from southern Ontario to Texas with many provenances and morphological variation. When considering optimal growing, oak species are adapted to conditions varying from droughty upland sites to flood plains. Quercus species are variably tolerant of urban stress, air pollutants (ozone and sulfur dioxide), salt and various diseases.

The oak is botanically "accepted" in two groups—white and red oaks.

A few in the white oak group include white oak (Quercus alba), swamp white oak (Quercus bicolor) and bur oak (Quercus macrocarpa). This group exhibits resistance to oak wilt, being adapted to a wide-range of sites. Generally, the lobes in the leaves are obtuse, or oval, for the entire group.

White oak

White oak is a long-lived climax forest tree (800 years). It is native to an extensive geographic range, which includes all areas east of the Great Plains. The plant is valuable for its lumber as well as an exciting land-scape specimen.

It is a rapid tyloses former, thus a good compartmentalizer which callouses over quickly. The leaves are bluish-green throughout the summer, varying from a rich burgundy to a brown in fall.

White oak transplants easily when young (under 1½ inches in diameter) into fertile, well-drained soils. When considering growing from seedlings, it is particularly important that nurserymen select seed from local sources as provenance.


Flooding, even for a short period of time, can cause root death and/or decline. The Morton Arboretum reported general decline of white oak throughout the Chicago area due to extremely wet periods early in the

Research at the University of Illinois noted that white oak has a very shallow fibrous root system which does not compete well with turf. This indicates that white oak is not a good in-lawn species but would be a good companion plant for pachysandra or myrtle as a ground cover.

White oak is outstanding as a specimen tree which should be grown in full sun. It can be used in parks, on golf courses, or in institutional

landscapes.

Advantages of white oak include resistance to ice breakage, good tolerance to sodium chloride (highway salt), a high degree of resistance to oak wilt, good longevity and relatively



White Oak

low maintenance requirements. This is such a low-maintenance tree that no more than one or two corrective prunings are needed for the life of the plant.

The main disadvantage of Quercus alba includes extreme susceptibility to anthracnose and a slight susceptibility to ozone and sulfur dioxide. Some white oaks are rarely affected by anthracnose. Therefore, selection and introduction of resistant cultivars would be important.

Swamp white oak

Swamp white oak (Quercus bicolor) is native from southern New England to the Great Lakes. It grows well in rich, acid, wet low-oxygen soils, found in flood plains. Swamp white oak has very shallow roots. Although anthracnose can be a severe problem, spraying during mid-May can dramatically reduce infection.

The summer leaf is dark green with a slightly gray-silver underside. Swamp oak is better in large-area landscapes or parks and not as street trees. In fact, swamp white oak is extremely sensitive to sodium chloride, thus should not be planted near the coast or near highways where salt is used for snow removal.

Bur oak

Bur oak (Quercus macrocarpa) is one of my favorite trees for growing in fine

OAK TREE GROWING HABITS

Туре	Height at maturity (feet)	Canopy Shape	
White Oak	50-80	oval	
Swamp white oak	50-60	round	
Bur oak	80-90	oval	
Black oak	50-60	oval	
Scarlet oak	60-75	oval	
Northern red oak	60-70	round	
Pin oak	60-75	pyramidal	



Before we designed the new Ford compact diesels, we looked at how you were designed.

turf situations. It is native from western New York to the Dakotas and south to central Texas, but is found most frequently on the Great Plains. It adapts well to urban conditions, being tolerant of highway salts and ozone. It thrives in calcareous, well-drained,

almost droughty soils.

Bur oak does have a tap root and is extremely drought resistant. When considering use, Quercus marcrocarpa is most effective in largearea landscapes, such as parks, golf courses and commercial situations. Bur oak does not transplant easily; therefore, the smaller the plant, the greater are your chances for success. The foliage is dark green on the upper surface with a white tomentose on the underside. The dark blue-green of summer turns yellow to brown during late fall. The massive trunk is covered with a thick (four-inch) layer of bark, making it very fire resistant-a survival mechanism.

In its native range, a tree of the Great Plains, it carries most of the desirable characteristics of white oak. It thrives in urban conditions, requiring little maintenance.

Generally, the white oak group contains trees that are slow growing. Many are difficult to find in the nursery trade. These oaks should be used more in large-area commercial landscapes. They have few catastrophic insect or disease problems, require little or no pruning, and are tolerant of a wide range of conditions, filling niches from calcareous soils to clay loams.

Red oak

The red oak group includes black oak (Quercus Ylina), scarlet oak (Quercus occinea), northern red oak (Quercus rubra), English oak (Quercus robur), and northern pin oak (Quercus plustris).

In general, this group grows more rapidly with a shorter life span. In addition, it is quite susceptible to oak wilt, as compared to the white oak group.

Black oak

Black oak (Quercus velutina) has a broad native range, all areas east of the Great Plains, excluding only a small portion of Texas and Florida. Q. velutina 's dark green leaves of summer make it a valuable specimen. It is a rapid grower in well-drained, upland sites.

In addition, it transplants with relative ease in sizes up to two inches in trunk diameter. It is intolerant; that is, a species that must grow in full sun. It can be used in large institutional grounds, parks or golf courses.

In native conditions, black oak is often found associated with scarlet oak and hybridizes readily. It exhibits many of the environmental tolerances that scarlet and northern red oak have. It should become a more valuable tree for the landscape.

Scarlet oak

Scarlet oak (Quercus coccinea) is a rapid growing (2 to 21/2 feet per year) upland tree species. It grows well in moist, yet well-drained soils. Q. coccinea, while young, has a rather upright habit of growth, becoming upright at maturity. The foliage is a glossy lime-green throughout the summer which becomes an effective scarlet to burgundy. It transplants quite easily as it has a rather shallow, fibrous root system.

Among scarlet oak's advantages are that it is rapid growing and tolerant of ozone and sodium chloride. Q. coccinea is effective as a street tree as well as a specimen in commercial or institutional landscapes. The disadvantages include frequent pruning (every three to four years), relatively short life span (70 to 80 years) and susceptibility to oak wilt.

Northern red oak

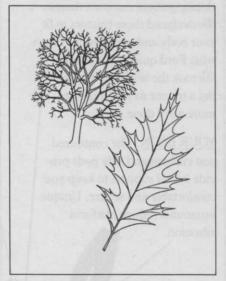
Northern red oak (Quercus rubra) is also a good street tree or specimen plant for park, golf course, or industrial landscapes. Its foliage is a shiny brilliant green throughout the summer, becoming a scarlet-red during the fall.

Red oak transplants readily. It grows best in moist, yet well-drained soils. Q. rubra is tolerant of many urban conditions, including low-oxygen soils, sodium chloride, ozone and sulfur dioxide. The main disadvantage of red oak is its susceptibility to oak wilt. When using this tree in the landscape, it should be limited to less than five percent of the street tree population to avoid catastrophic disease problems.

Pin oak

Pin oak (Quercus sp. lustris) displays an upright habit of growth when young. This tree has a strong central leader and horizontal branches which at maturity become heavy and can hang down. Pin oak is a relatively short-lived tree, when considering oaks, rarely living over 60 to 80 years in the landscape or 80 to 90 years in native conditions.

Pin oak thrives in acid, clay/loam soils. It is easy to transplant and grows well as a street tree if one has acid soils. Pin oak is extremely exciting as a specimen tree in golf courses and parks or commercial landscapes, but should not be used in landscapes



Northern Red Oak

where the soil has been disturbed. Disturbed soil usually results in iron chlorosis problems and ultimate decline of the tree.

Pin oak's main disadvantages include iron chlorosis, oak wilt, and slight susceptibility to ozone and salt. (Ohio State University has reported iron citrate implants overcome the problem of iron chlorosis but, considering other maintenance requirements and disease susceptibility, this ornamental, although aesthetically exciting, should be low on the recommended list of shade trees.)


The oaks are an exciting genera which should be used more extensively in the landscape. Their native range is extensive throughout the entire eastern United States. Further, they grow in soils ranging from heavy clay to fertile, yet well-drained. Generally, many of the plants display good tolerance to urban conditions.

Most oaks are poor competitors with turf; therefore, ground covers should be used around them, such as pachysandra, myrtle or lily-of-the-valley. Bur oak (Q. macrocarpa) is a rare exception. It is outstanding as a tree growing in fine turf. Many of the oak species are not readily available in the trade because of reported difficulty in transplanting.

Research is appropriate to study transplanting, mycorrhiza relations, and new propagation techniques. In addition, cultivars should be selected for resistance to anthracnose or adaption to local areas, like the Great Lakes

or New England states.

We must continually remind ourselves as landscape managers that provenance (local adaption) plays an important role in the survival of many oaks. Oak should highlight the landscape architect's palette of desirable adaptive native trees.



The profitable water management formula.

P ut the water management formula to work for you and your customers. It's difficult to give them great grass or luxurious landscapes unless water is available where and when plants need it and in the right amounts. AQUA-GRO®, SUPERSORB® and FOLICOTE® give you better control and help you manage water, for superior results and profits.

AQUA-GRO® Grows Great Grass

You can't always change the soil, but you can improve the way water moves through the soil with AQUA-GRO® soil wetting agents.

AQUA-GRO® safely and effectively moves water into dry spots, out of wet spots and through compacted soil or thatch, eliminating puddles and reducing run-off.

AQUA-GRO® is compatible with and enhances the effectiveness of water soluble chemicals. It aids in establishing seed and sod as well as landscape plants so you'll save on reseeding and replacement costs.

Use AQUA-GRO® Spreadable for spot treating problem areas, or AQUA-GRO® Liquid as a part of an overall turf care program. A six month AQUA-GRO® Liquid program costs about \$3 per/1000 sq. ft. A profitable formula for reducing stress — on you and your customer's lawns.

SUPERSORB® the Rootzone Reservoir

The key to successfully establishing landscape plants is providing the right amount of moisture to the rootzone. SUPERSORB® water absorbants hold extra water in the soil to reduce transplant loss.

One ounce of SUPERSORB® 'C' is enough to treat a tree with a 1 ft. diameter rootball and costs about 35¢. And SUPERSORB® remains active in the soil for several years. That's cheap insurance.

SUPERSORB® 'F' is useful for establishing seed, sod and sprigs. Broadcast and incorporated into the top few inches of soil, SUPERSORB® keeps the soil from drying out between waterings.

FOLICOTE® Locks Moisture in the Leaves

Drought stress and winter desiccation take their toll on ornamentals. FOLICOTE® transpiration minimizer, an easy to use wax emulsion, reduces plant moisture loss and stress by partially blocking leaf stomata. It costs less than any other transpiration minimizer available.

Newly planted ornamentals need FOLICOTE® protection until their roots become established. And established ornamentals treated with FOLICOTE® stand a better chance of surviving the desiccating effects of weather. Use it or lose it...it's your choice.

Call for tech service, samples and information 1-800-257-7797, In NJ (609) 665-1130

The Water Management People

(a) Aquatrols Corporation of America, Inc.

1432 Union Avenue, Pennsauken, NJ 08110 FAX 609-665-0875

Circle No. 102 on Reader Inquiry Card

MARCH 1988/LANDSCAPE MANAGEMENT 95

Tine design improves aerification

by Tim Taagen



The CoreMaster 12's quadratine design improves aeration pattern efficiency and maintains a 3½-inch penetration depth with each pattern.

The principles of aggressive aerification are widely accepted throughout the turf management field. They are, in fact, becoming more important to the entire grass-growing industry.

At Cherry Hills Country Club in Englewood, Colo., we see it as among our most important agronomic programs.

In our pursuit of effective and efficient operations, we have found the CoreMaster from GreenCare International best accomplishes our goals: increased speed and effectiveness.

The CoreMaster 12 is a unique piece of equipment because the spacing of the tines (1x2; 2x2; 2x3; 2x5 inches) is easily changeable—yet when going from one to another, the approximate three-anda-half inch aeration depth does not deviate greatly. Variables such as height of grass, soil structure and size of tines account for slight changes in penetration.

The unique thing here is that the speed is more than two times faster than

other popular greens aerators, which makes this an extremely effective fairway aerifier as well. At Cherry Hills, we can do 28 fairway acres with three machines in five days, including cleanup.

Not perfect

Of course, every cloud has a silver lining.

The one problem with the Core-Master stemmed from the fact that there was no flotation device in the original design. Only an extremely experienced operator could use it on the flattest of surfaces without the risk of tearing large areas of turf.

We turned to our mechanic for a solution. He developed a flotation device that will accommodate any undulations regardless of the severity.

The best part is that any crew member can be trained in 10 minutes to operate the aerifier safely and with no fear of turf damage.

According to Dale Hansen, turf

consultant and vice president of marketing for GreenCare, the company has installed an "undulation suspension system" which became available in October. "It solves any problems of tearing the surface," Hansen says.

The company has also added a CoreCollector attachment which collects cores during aeration and dumps them automatically when the CoreMaster 12 is raised out of the turf. When the CoreMaster is lowered again, the collector resets automatically.

In a business that is becoming more mindful of sound agronomic practices, it is very important that people be aware of every available tool.

In our opinion, the CoreMaster, with its variable spacing, three-and-a-half inch depth and the flotation device, makes it the best available unit on the market today.

Taagen is the assistant superintendent at Cherry Hills.

To apply granular XL is to excel in your preemergence weed control.

With just one application, you can keep your ornamental and landscaped areas free from many grass and broadleaf weeds, for six to eight months.

And because XL contains Surflan, your control's also stronger than Ronstar against crabgrass. And just as strong or stronger against many other weeds.

At less cost, too.

Not only that, XL stays put. And once activated, it forms a barrier to prevent weed breakthroughs better and longer than anything else. Most importantly, XL is gentle on a broad range of ornamental species. Even when it's applied to wet foliage.

So excel with XL. See your Elanco distributor. Or call toll-free: **1-800-352-6776.**

Elanco Products Company A Division of Eli Lilly and Company

Lilly Corporate Center Dept. E-455, Indianapolis, IN 46285, U.S.A.

XL**—(benefin + oryzalin, Elanco)
Refer to the XL label for complete use directions.
Surflan®—(oryzalin, Elanco)
Ronstar® is a registered trademark of Rhone-Poulenc.



New for ornamentals. Contains Surflan.®

Circle No. 122 on Reader Inquiry Card







PROBLEM MANAGEMENT

by Balakrishna Rao, Ph.D.

Manganese deficiency

Problem: You talked recently about manganese deficiency in maples. Where can I get leaves tested? My extension agent doesn't do this, at least to my knowledge. We have been applying iron sulfate, but it doesn't always work. We usually apply to the soil at the drip line. This is a major problem. (Kansas)

Solution: You are right in your understanding that extension agents do not perform nutrient deficiency tests. However, in most states, they send the samples to state testing labs and can help that way. Check with your county agent for this possibility. We send our samples to Ohio State University or to several other private labs such as A&L Great Lakes Agricultural Laboratories Inc., 5011 Decatur Road, Fort Wayne, IN 46806-3085, telephone (219) 456-3545.

As far as your concern about iron sulfate treatment and poor results, from your questions it is not clear whether you are dealing with a chlorosis problem on maples or other plants. If you are dealing with chlorosis on maples, most likely it is due to manganese deficiency. This may be the reason why you are experiencing variable results with iron sulfate treatments. This is what we are finding in our area.

However, it may be different in your soil type and geographical location. To determine the exact micronutrient deficiency, the best thing to do is to have the soil and foliage tested for nutrient content. Based on these results, provide corrective measures.

With manganese deficiency, the treatments should be applied in early spring before bud break. Manganese doesn't green up leaves that are already chlorotic. It greens the newer leaves.

Generally, with an iron deficiency problem, timing is not very critical. Therefore, trees can be treated any time, except during moisture stress, with good results. If the trees are already showing severe chlorosis, first try to correct this problem by trunk injections. Then follow it up with soil injections to maintain the nutrient level. We have had variable results with the use of iron sulfate as a trunk injection for iron chlorosis as compared to ferrous ammonium citrate. Therefore, for iron problem, use the latter.

Managing grubs

Problem: How can I control grubs (black aetenius and Japanese beetle) in roughs without any irrigation available? (West Virginia)

Solution: Grub problems and their management presents a major problem to the lawn care industry. The basic problem is to get the material to the target. It is important to apply treatments during vulnerable stages of insect development. The grubs feed on roots and can cause extensive damage to turfgrass. Success in pest management depends upon proper identification, using proper materials, method and timing of control.

- Circle No. 111 on Reader Inquiry Card

As you may be aware, the currently registered grub control insecticides all have short residual and some of them will have greater affinity to bind to thatch than others. Therefore, watering after treatment can definitely improve the efficacy. With some insecticides, watering may be very critical. Some manufacturers indicate watering within 24 hours after treatment. Read and follow label specifications for further details.

For Japanese beetle grubs, late summer/early fall generally is the best time for treatment and early spring would be the next best time. When you are dealing with black turfgrass aetenius (BTA), like the Japanese grub control, timing and placement of insecticides is very important. The preventive approach would be to apply insecticides to kill the egglaying population of adults. Overwintered adults become active in April-May, which coincides with the time when the Vanhoutte spiraea and horse chestnut will be in full bloom in Ohio. Egg laying for the second generation coincides with the blooming of Rose of Sharon. These indicator plants can be checked periodically along with monitoring for adults in spring.

With the preventive approach, it is important to post-water to move the insecticides to the first ½ inch of thatch—so that adults can be killed as they bur-

row down for egg laying.

Although it is difficult to manage treatment for larva it can be applied when larva first appear. For larval control in Ohio, applications are made around June. Without watering, it is difficult to manage either Japanese beetle grubs or black turfgrass aetenius (BTA).

If watering is not possible, however, the following suggestions might be useful to improve

results:

Try to apply insecticides when rain is predicted.Apply materials uniformly at the proper time

when grubs are small and easy to manage.

• Study the life cycle and apply during the most vulnerable stage of insect development.

Proper insecticide placement at or near the soil

surface (below thatch).

 Read and follow label specifications for best results.



Balakrishna Rao is Director of Lawn Care Technical Resources for The Davey Tree Co., Kent, Ohio.

Questions should be mailed to Problem Management, LANDSCAPE MANAGEMENT, 7500 Old Oak Boulevard, Cleveland, OH 44130. Please allow 2-3 months for an answer to appear in the magazine.

Circle No. 112 on Reader Inquiry Card

Whatever sort of grounds you manage professionally, ORTHO's new TAG Herbicide T/E can help you keep them clean and trim. With its fast-acting formula. TAG gives rapid burndown, usually within 24-48 hours, of a wide variety of annual grasses and broadleaf weeds. TAG has a proven track record for getting rid of unwanted grasses and weeds, even under lessthan-ideal weather conditions. A non-selective contact herbicide, TAG will burn back or control nearly anything green to which it is applied.

To help TAG work at its best, use ORTHO X-77 Spreader (non-ionic). X-77 makes spray droplets spread quickly and evenly to coat waxy leaf surfaces for optimum performance.

Check the savings on TAG versus a more expensive application of ROUNDUP.* TAG does the job with a substantial savings! Get new TAG Herbicide T/E – the edge you need to keep grounds at their best, for less!

Avoid accidents. For safety, read the entire label including precautions. Use all chemicals only as directed.

Copyright ©1988 Chevron Chemical Company, All rights reserved.

ROUNDUP® is a registered trademark of Monsanto Company.

ORTHO
Chevron Chemical

TAG HERBICIDE T/E



PRODUCTS

Manually adjusted mower secured by three pins

The Model 6372, 72-inch mower deck from Grasshopper has an interdependent flex carrier deck. The deck and carrier work together to give contour following flex action while maintaining the desired manicured appearance.

The cutting height adjustment is secured by three tension-locked pins and is manually adjusted. A spring loaded deflector shield keeps flying debris headed groundward.

The left rear corner of the frontmount deck has been rounded to improve trimming capabilities. Belts operate on a flat plane with no twist to minimize wear and reduce downtime.

Circle No. 190 on Reader Inquiry Card

Landscape software updated with features

Abracadata, Ltd. has upgraded its landscape computer software program to include a slope option which allows the user to enter the degree of slope while the program shifts the design accordingly.

The program now has two scales, distance finding, and pull down menus to make designing easier.

The user can create property lines, add plants, trees and other landscape features. Color text and labels can also be entered.

System requirements include any Apple II computer with at least 64K memory, mouse, paddles, joystick or graphics pad.

Circle No. 191 on Reader Inquiry Card

Company adds three to extensive product line

O.M. Scott & Sons has added three new products to its Proturf line. A fine particle sulphur product is for use on greens, tees, fairways and containergrown ornamentals to correct pH problems and sulphur deficiencies.

Fluid Fungicide III is designed to increase brown patch control in areas where it is a serious problem. It also prevents and controls anthracnose on Poa, leaf spot, brown patch, dollar spot, pink snow mold and rust. It is usable with fertilizers, seed and other control products.

The third product is Turf Fertilizer

with Iron, which combines iron in ferrous sulfate form and slow release encapsulated fertilizer. It is formulated for use on fairways and other large turf areas.

Circle No. 192 on Reader Inquiry Card

Twelve-foot hose keeps spray tank stationary

The Alter-Spray Portable Power Sprayer from K&G Enterprises features a 12-foot hose which allows the tank to remain stationary while spraying large areas. The spray unit can also be pulled along while operating in narrower areas.

The sprayer is excellent for liquid fertilizer and pesticide applications on lawns, shrubs, trees and gardens.

Circle No. 193 on Reader Inquiry Card

Granular herbicide gets EPA registration

The Environmental Protection Agency recently approved registration of Triamine Granular Weed Killer from Riverdale Chemical.

It is a three-way, post-emergence



NEW

STAINLESS

STEEL

8 MODELS — The Most Powerful, Productive Lawn Mowers You Can Buy!

TAKE THE DIXIE CHALLENGE

Make us prove what we say. Get a Free demonstration. Write or call us today.

MAGIC CIRCLE CORP.

RR1 BOX 345, COATESVILLE, INDIANA 46121 IN INDIANA 1-800-231-2472 — OUTSIDE IN. 1-800-233-7596 The NEW generation of Dixie Mowers, with their full hydrostatic drives, set a new standard of excellence for the mowing industry. These are not only the fastest, most powerful mowers available, but as commercial operators will testify, they are more productive and cost effective than other mowers. With zero turning radius and 6.5 mph mowing speed, these compact Dixie Mowers offer an unbeatable combination of maneuverability for operation around trees and in tight places, and high-speed, quality cut mowing. In terms of heavy duty construction, reliability, comfort, ease of operation and maintenance, Dixie Chopper Mowers are built to meet the standards for commercial cutting operations. Before you buy—try a Dixie!