## Royer equipment...

# a selection guide for grounds maintenance superintendents



WOODSMAN LAND CLEARING MACHINES clear acres a day to ground level. Reduce dense brush, trees to mulch...discharge downward. Self-powered model for dozers, loaders; PTO drives for tractors. Unimogs.

Circle 110 on free information card



**BRUSH CHIPPERS** for high performance, low maintenance. Feature self-feeding anvil with one-piece chipping rotorflywheel-blower..."swing-away" blade access. Self-powered and PTO tractor models. Circle 112 on free information card



HIGH CAPACITY SHREDDERS

for processing topsoil, composted leaves, air-dried sewage sludge. Feature continuous shredding, mixing, aerating, trashoversize removal. Capacities to 125 cu. yds./hr.

Circle 111 on free information card Circle 113 on free information card



**POWERSCREENS** for preparing superfine top dressing mixes. Powered vibrating screen with elevating conveyor for direct truck-loading, stockpiling. Choice of gas or electric drive. Two models.

**ROYER FOUNDRY & MACHINE CO.** 186 Pringle St., Kingston, Pa. 18704 717-287-9624



### **PRODUCTS**



Turf Sweeper model 48 from Olathe Manufacturing, Inc., picks up clippings, leaves, rocks, cans, bottles, and other debris. It converts to a truck in minutes for year-round use. In addition to its functions with the hopper, model 48 also works as an athletic field conditioner, aerator, seeder, and top dresser. Features include 10 mph speed, hydrostatic drive, instant reel adjustment and rubber-fingered reels.

Circle 701 on free information card



An indoor potting soil, called Success, is a high-quality, all-purpose soil which combines five key ingredients - peat humus, vermiculite, perlite, sphagnum moss, and charcoal. The ingredients have been blended to attack the problem of root-rot caused by overwatering. The charcoal absorbs potentially harmful fluorides and chlorines from the water and also helps absorb excess salts from overfertilizing, the two primary causes of root-rot.

Success is available in foureight-, and 20-quart sizes from Stim-U-Plant, a subsidiary of Johnson


Circle 702 on free information card

The Firewood Compactor, a self-contained machine, bands logs up to 24 inches long in 12- or 17-inch-diameter bundles. Its hydraulically-powered scissors action collar compresses nested logs under 10 tons of equalized pressure. An FMC Strapper loaded with ½-inch poly-propylene strapping with a burst strength of 600 pounds, securely bands wood bundles for convenient handling.

The machine's cycle is completely automatic: load in and nest wood to self-regulating capacity, press the safety controls and in 9 seconds the wood is compacted, strapped, sealed, and ejected to the front

Specifications and a Super 8mm demonstration film are available from Carlson Systems Engineering.

#### Circle 703 on free information card

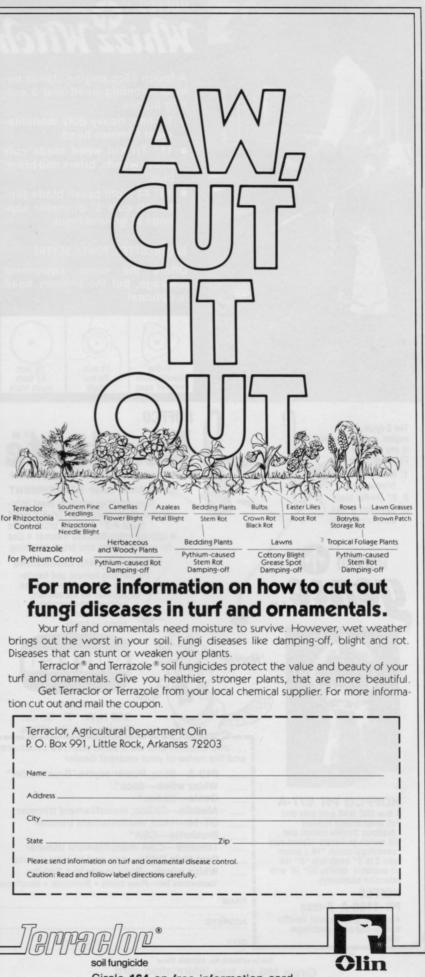


Ditch Witch introduces a utility backhoe module, the Model A320, which is designed for use with 30-horse-power-class R30 equipment. The backhoe fits on the front of the R30 vehicle, leaving the rear for use with trencher, vibratory plow, or Combo modules.

The A320 digs to 7 feet, 5 inches deep; its reach is 10 feet, 8 inches. A two-lever control system provides easy operation. Twelve 18- and 24-inch buckets are available.

#### Circle 704 on free information card







# **HOFFCO**

A tough 85cc engine stands behind trimming head and 2 cutting blades.

- Tri-line, heavy duty monofilament trimmer head.
- 11" Tri-Kut weed blade cuts heavy weeds, briars and bram-
- 10" 44 tooth brush blade (optional) cuts 3" diameter saplings at ground level.

#### **BRUSHCUTTER/POWER SCYTHE**

Offers the same equipment package, but the trimmer head is optional.



trimmer head



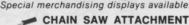


The 2 cycle, 22.5cc engine, can be operated in any position. Total wgt. 131/2 lbs.

- 1. Monofilament trimmer head
- 8" Tri-Kut blade
- 3. (optional) 8"-44 tooth brush blade

HOFFCO





Also attaches easily to most light-weight chain saws. • 8" Tri-Kut weed blade • 8" 44 tooth brush blade • optional monofilament trimmer • Use for overhead tree and brush trimming.

#### HOFFCO'S "HUMAN ENGINEERING"

The carrying harness and handlepars with anti-vibration grips can be adjusted for the comfort, balance and separates operator from cutting and trimming heads.



HOFFCO PH 977-A

A true ONE MAN post hole drill

deadman throttle control and

kill switch on handle \*Comet auto

\*centrifugal clutch \*18.1 power ratio 2 to 8" earth bits \*8" ice bit available. Drill to 30" (4' with

Full wrap-around handles

extension accessory).

PH 1100-A 2-man

4-cycle engine. Special throttle



358 N.W. "F" Street Richmond, IN 47374

clip coupon and we'll send you free brochures and the name of your nearest dealer

P10-A-85cc, Power scythe/Brushcutter\* Whizz witch-85cc\*

Genie-22.5cc\*

Aladdin-22.5cc, monofilament trimmer GT-14-14cc, monofilament trimmer

Brushette-CSA\*

Trimette-CSA-monofilament trimmer Post Hole Drills-one and two man units

Whizz winch-Pulls loads to 1,000 lbs. \*Combination Unit-Power Scythe . Brushcutter . Monofilament

STATE/ZIP

ADDRESS

control and auto. centrifugal CITY

**HOFFCO** 

See us at Booth No. 520 GIA Show Circle 108 on free information card



Sturdy, light utility tractors, the L345F and the L345DT from Kubota Tractor Corp. suit general contractors and city or institutional grounds maintenance. Both models have watercooled, diesel-powered engines. The L345F has four cylinders and twowheel drive and the L345DT has four cylinders and four-wheel drive.

Standard features include a 2,800 rpm bare engine horsepower rating; a 29 power take-off horsepower rating with front shaft and live twospeed rear PTO; eight forward speeds and two reverse; and a 90.7cubic-inch displacement. They also come with draft control, power steering, live hydraulics, independent wet disc brakes, and a Category 1 3-point hitch.

Circle 705 on free information card



Bulkitilt BK-30 tilt truck from the Plastech Div. of Pennsylvania Pacific Corp. makes dumping simple and sure. A square tube steel frame has curved metal rockers on which the tilt truck pivots for even dumping. A stiff polyethylene body and solid phenolic wheels contribute to its strength. The BK-30 holds 1 cubic yard and measures 72 inches long by 32 inches wide by 42 inches high. It is also available in ½- and 2-cubic yard models.

Circle 706 on free information card