# **PROOF POSITIVE!**



Research at major universities such as Maryland, Michigan State, Penn State, and Virginia Tech continues to prove

what thousands of superintendents have seen first-hand: *Nutramax L-amino acid* products enhance turf grass maintenance programs and are economical to use!


*L-amino acids* activate natural defense mechanisms keeping the plant healthier and better able to defend itself against disease pressure, environmental stress and other adverse conditions.

Research has also shown that *Nutramax* products enhance the activity and efficacy of fertilizers, many fungicides, herbicides and plant growth regulators.

Contact us to learn more about *Nutramax* products and what advanced amino acid technology can do for you.



1-800-925-5187 macro-sorb.com



Beechtree Golf Club, Aberdeen, Maryland ~ Hole #2, Par 3



#### **Spring Fertility**

#### Continued from page 70

they did at the end of the previous year.

If superintendents follow a light and frequent fertilization plan, they should prepare in the spring by putting down heavier granular products, Kussow says. It's easier to find combination products containing micronutrients in granular form rather than in foliar, so if the soil is deficient in potassium or phosphorus, granulars can build a reserve of them in the soil. Then he recommends finishing the year in the fall with a foliar product to put the course to bed, Kussow says.

"Granular feeding should be at least part of the feeding regime because an allliquid plan isn't the best way to optimize turf-root development," says Pat O'Brien, director of the USGA Green Section's Southeast Regional office. "Most superintendents are better off using some mixture of the two types."

Oscar Miles, certified superintendent at The Merit Club in Libertyville, Ill.,

agrees that the preparation for the spring should begin in the fall.

"Superintendents should build the root system and carbohydrate reserve in turf in October through November," Miles says. "If this is done through cultural methods and nutrient applications in the fall, superintendents won't need to supplement it to promote vertical growth until the soil temperatures are averaging 55 degrees F and above since the soil doesn't really become biologically friendly to promoting growth until then."

Miles says golfers enjoy the fruits of good fall preparation.

"Golfers really like the green speed and trueness in the spring when the turf isn't growing vertically," Miles says. "Superintendents don't need to promote spring growth unless there has been winter damage from low-temperature kill, ice damage, wind burn, snow mold or new grass growth."

In the Western region, which includes

Utah, O'Fee says fall fertilization is vital to getting off to a good start in the spring.

"We always get winter damage, so fertilizing in the fall before the bad weather hits allows nutrients to build up in the soil," O'Fee says. "If you fertilize before the damage hits, you'll have some fertility in the soil that will help the turf recover more quickly in the spring."

Happ says he recommends performing soil tests again in the summer so any deficiencies can be made up before the fall. "Much regrowth occurs in the fall/winter, and this is the best time to start preparing for the next season."

In the end, the University of Wisconsin's Kussow may offer the most succinct advice for superintendents about preparing a spring fertility program.

"My rule of thumb for spring fertility is that if it ain't broke, don't fix it," he says. "If it worked last year, stick with it. There's no substitute for experience in this kind of planning."

Finetine®



AerWay® offers low cost, low maintenance, long lasting options for all your turf aeration needs!

A Full Family of Tines - AerWay® offers you customized aeration options for your greens, tees, fairways and roughs.

*Effective Deep Tine Action -* goes to the heart of soil problems by relieving compaction. This results in strong root growth and outstanding drought resistance.

AerWay<sup>®</sup> Advanced Aeration Systems are cost effective - a complete range of sizes and styles starting at under \$3000.00.



AerWay<sup>®</sup> - Effective Aeration When You Need It - Where You Need It! for further information call **1-800-457-8310** 

Advanced Aeration Systems

www.aerway.com aerway@thehollandgroupinc.com

72

### Receive FREE information on products and services advertised in this issue. FAX to 1-417-620-9790.

	and the second											In the local life in		And in case of the local division of the loc	and the second second	and the second second		And in case of the local division of the loc
	NAME (please print)									JOB	TITLE							
Golfdom	FIRM																	
I_OITOOM																		
	ADDRESS*																	
	CITY																	
January 2003	*Is this your home address? O Yes	$\bigcirc$ N	0	SUE	BSCR	IBER I	NUMB	ER FR	OM LA	BEL						_	_	
This card is void after March 15, 2003	PHONE ()						FA	X (		)								
AN ADVANSTAR 🔅 PUBLICATION ©2003 Advanstar Communications Inc. All rights reserved.	E-MAIL ADDRESS																	
I would like to receive GOLFDOM free each month		4. If	you	worl				urse, I								se?		
Signature	Date	31	A															
			O B C															
1. My primary business at this location is: (fi GOLF COURSES	II IN ONE ONLY)	34	D	36-	H.													
01 O 10 Daily Fee/Public		35	<u></u> Е	Oth	ner (p	lease	e spe	cify)									_	
02 O 20 Semi-Private	A	Plea	ise s	end	Golf	idom	to ti	he foll	owing	oed I	ple at	t mv	orga	niza	tion:			
03 30 Private 04 40 Resort																		
05 50 City/State/Municipal		Nan	ne											_				
06 55 Other Golf Courses (please specify)																		
07 O 60 Golf Course Architect		litle																
08 O 70 Golf Course Developer		Non	10															
09 90 Golf Course Builder 10 105 University/College		Inall	ie															
11 0115 Distributor/Manufacturer/Consultant		Title	6															
12 0100 Others Allied to the Field (please sp	ecify)	Advans	tar Com	municat	tions pro	vides ce	rtain cus	tomer con	tact data	such as	customer	s' name	s, addre	sses,				
2. Which of the following best describes you								arties who ou. If you										
13 O 10 Golf Course Superintendent	· · · · · · · · · · · · · · · · · · ·							purposes.								~~		DU
14 O 15 Assistant Superintendent								move your								GO	LF	BH
15 025 Owner/Management Company Execu	utive	1000	-								10 m 20					-	-	
16 O 30 General Manager		101	113	125	137	149	161	173 1	85 10	7 200	221	233	245	257	269	281	293	305
17 35 Director of Golf								174 1									294	
18 0 70 Green Chairman 19 0 45 Club President								175 1										
20 75 Builder/Developer								176 1									296	
21 55 Architect/Engineer								177 1									297	309
22 0 60 Research Professional		106						178 1								286	298	310
23 65 Other Titled Personnel (please specifi	fv)	107						179 1									299	311
3. What is your facility's annual maintenance		108						180 1								288	300	312
24 O A More than \$2 Million 28 O E		109	121	133	145	157	169	181 1	93 20	5 217	229	241	253	265	277	289	301	313
25 O B \$1,000,001-\$2 Million 29 O F								182 1									302	
	Less than \$150,000	111	123	135	147	159	171	183 1	95 20	7 219	231	243	255	267	279	291	303	315
27 O D \$500.001-\$750.000		112	124	136	148	160	172	184 1	96 20	3 220	232	244	256	268	280	292	304	316



POSTAGE WILL BE PAID BY ADDRESSEE

Golfdom

ADVANSTAR COMMUNICATIONS INC PO BOX 5152 BUFFALO NY 14205-9836

հահետենինունեներիունեներին

NO POSTAGE NECESSARY IF MAILED IN THE UNITED STATES Receive FREE information on products and services advertised in this issue. FAX to 1-417-620-9790.

MA

BUFFAL

<b>IL</b> 0 NY	NO POSTAGE NECESSARY IF MAILED IN THE UNITED STATES

**Golfdom** ADVANSTAR COMMUNICATIONS INC PO BOX 5152 BUFFALO NY 14205-9836

PERMIT NO 9335

POSTAGE WILL BE PAID BY ADDRESSEE

**BUSINESS REPLY** 

FIRST-CLASS MAIL

#### հահետեհինահետեսիներին

	JOB TITLE
ADDRESS*	
CITY	STATEZIP
January 2003 This card is void after March 15, 2003 *Is this your home address? Yes	No SUBSCRIBER NUMBER FROM LABEL
PHONE ( )	FAX ()
AN / LOW NO PUBLICATION	
I would like to receive GOLFDOM free each month: O Yes O no	4. If you work for a golf course, how many holes are on your course?
SignatureDate	31 A 9 32 B 18
1. My primary business at this location is: (fill in ONE only)    GOLF COURSES    01  10    02  20    20  Semi-Private    03  30    04  40    05  50    06  55    07  60    08  70    90  90    91  016    92  90    93  90    94  40    95  50    96  55    97  60    98  70    99  90    90  90    91  105    915  University/College    11  115    916  016    917  10    918  016    919  017    910  016    911  115    915  115    916  116    917  110    918  100    919 <td>33  C 27    34  D 36+    35  E Other (please specify)    Please send Golfdom to the following people at my organization:    Name </td>	33  C 27    34  D 36+    35  E Other (please specify)    Please send Golfdom to the following people at my organization:    Name
16  30  General Manager    17  35  Director of Golf    18  70  Green Chairman    19  45  Club President    20  75  Builder/Developer    21  55  Architect/Engineer    22  60  Research Professional    23  65  Other Titled Personnel (please specify)	101  113  125  137  149  161  173  185  197  209  221  233  245  257  269  281  293  305    102  114  126  138  150  162  174  186  198  210  222  234  246  258  270  282  294  306    103  115  127  139  151  163  175  187  199  211  223  235  247  259  271  283  295  307    104  116  128  140  152  164  176  188  200  212  224  236  248  260  272  284  296  308    105  117  129  141  153  165  177  189  201  213  225  237  249  261  273  285  297  309  306    105  117  129  141  153  167  179  191  203  215  2

## Designs on Golf

ou've probably noticed. Golf has reverted back to its pre-1997 place in the world. It's viewed by outsiders as an elitist, environmentally harmful pastime that's played only by

the arrogant and corporate (is that redundant?).

Maybe it was the frown your great-grandfather failed to conceal when someone yelled into his one good ear that you're in the golf business. Or at your spouse's company holiday party, you mentioned your ties to golf. A few years ago, such a reference would earn something like, "Oh, really? I'm so glad we met. I've been thinking of taking up golf. Isn't Tiger amazing?"

Yes, you said. Tiger is the Second Coming. Then you suggested lessons with your course's best sweater folder and went on your way with pride. Golf was "cool."

Now all we get is, "Oh? Golf."

What happened?

For one thing, our attention-deficit worldorder can only devote its euphoria so long. Tiger gave golf a coolness extension with his 2000-2001 four-Majors-in-a-row-slam. Even into early 2002, golf was exempt when it seemed he might go on a real Grand Slam run.

Since midyear, golf's stock has gone the way of the real market. Most blame the demise on the economy. But as we head into 2003 and beyond, the hangover figures to last no matter what happens with the economy. Why?


One reason is the environment. Golf is now regularly cited as public enemy No. 1 in fights over water, land and wildlife protection. The Bush Administration is working hard to undo as much environmental legislation as possible. Some of the laws are silly and unwieldy. Many more make perfect sense because they protect places that need preservation. (Do we really need obnoxious snowmobiles in Yellowstone? There isn't snow elsewhere?).

The Salton Sea in California may eventually be extinct because of water wasting golf courses. That was a recent passing shot in one of our nation's more reputable magazines. But the magazine apparently forgot that every new house in Las Vegas has a pool and a swampy front lawn.

Overcoming this fervent and at times irrational hatred of golf will be difficult in light of

# Bummer! Golf Now Viewed as Uncool

#### BY GEOFF SHACKELFORD



WHAT HAPPENED? SINCE MIDYEAR, GOLF'S STOCK HAS GONE THE WAY OF THE REAL MARKET various scandals. Environmentalists can point to the average American golfer's dream course, one that clashes with its native surroundings.

Another reason for golf's demise is Hootie Johnson. His spat with "that woman" will unfairly take most of the golf malaise blame. No matter how you feel about the membership issue, the saga reminds the rest of the world that golf has its share of odd, out-of-touch characters — golf's versions of Trent Lott and William Byrd.

When Enron and the economy went, so did our rapture with CEOs. When he pointed his bayonet with that press release, Hootie forgot that golf is often associated with corporate greed, making golf an easy target. Johnson and golf's big wigs have been put on alert: When you make a lot of money as a nonprofit organization, you have to play by modern society's rules no matter how silly they may seem.

Another reason for golf's fall is inaccessibility. If underprivileged and even privileged kids were allowed to caddy, they'd have a much better chance of getting into golf. They'd earn money outdoors, get to watch adults make fools of themselves and maybe even take up golf in a natural, unforced way. If there were more affordable, shorter public courses along with some beginner facilities, the sport would actually grow the way its visionaries have hoped.

But no one will be sacrificing golf car revenue to let kids caddy. Building beginner or short courses is out of the question. Tiger's going to spend \$25 million for his 23-acre golf learning center in Anaheim. What a deal!

Well, golf may not be cool anymore, but it could be worse. We could be in the health-care industry. Or in the FBI. Or Arthur Andersen accountants or . . .

Contributing editor Geoff Shackelford can be reached at geoffshac@aol.com

## Real-Life Solutions

IMPROVING THE TEE AREA

# Sprucing Up Tees on a Bargain Budget

You'll be surprised what you can do without breaking the bank

#### **BY PETER BLAIS**

he tee area is an opportunity for a golf course to make 18 first impressions. With a little time, effort and a minimal amount of money, superintendents can make those initial impressions a round full of good ones.


Many of the materials and most of the labor needed to improve tee areas can be supplied by the course. For example, rather than purchase tee markers, Gari Scherting uses mesquite branches, which are cut to size and painted the appropriate tee color on

### Challenge

You don't have a lot of money to invest, but your tees need a slight facelift. In order to spruce them up, you need to be creative with dollars and your thinking.

## Solution

There's a lot you can do that costs little or even no money. For instance, cutting down on "scatter" on a tee will make it more appealing visually. You can also buy new tee markers and use other inexpensive gadgets.



the ends. "We cut new branches and redo those markers when we overseed every year," says the superintendent at the 45-hole Palm Valley GC in Goodyear, Ariz.

Buck Workman, superintendent at Cateechee GC in Hartwell, Ga., makes tee markers by sawing off pieces of fence post 10 inches long, mitered on each side and painted on the ends.

"They are very inexpensive," Workman says. "You can buy one fence post for \$3 and get seven to eight tee markers out of it."

On his par-62, Hale Irwin-designed Short Course, Scherting saves money by overseeding just the tops of the tee areas in the fall rather than overseeding all of the walk-ups and approaches to the tees. "It gives us a nice look in the winter and leaves less grass to maintain," says Scherting, who estimates his savings at \$5,000 in labor and another \$200 in seed during the fall and winter months.

Organizing tees is one of the main things superintendents can do to give them a better look, says Par Aide Products President Steve Garske, who recommends finding a place near the tee where the trash can, ball washer and bench can be placed together. A rock base underneath these items provides an area for water and

soap drippings to disappear rather than sitting on the ground, he says, noting that adding a planter or two will provide some color.

"Put them in a central place where

Broken tee caddies are becoming more popular, particularly on par-3 holes. you can make sort of an oasis that is convenient to both walkers and riders," Garske suggests. "It's a nice approach rather than having things scattered all over the place. You'd be using the same equipment you already have. The only added expense would be clearing the spot and putting down some rock and a planter. A betterorganized space also cuts down on mowing and the need to move equipment." Workman places brick

paving stones around the bottom of ball washers and tee

signs. "The brick work adds a tad of detail without overdoing it," he says. "I would compare it to whitewalls on tires. It adds a little something, but not too much. It's easy to install. You just go out *Continued on page 78* 

# YOUR NEW (AND LAST) BUNKER LINER... 18 A LIQUIDI

## (IT COMES IN A DRUM) STOPS: CONTAMINATION EROSION IN ANY SIZE OR SHAPE BUNKER



## **ADVANTAGES**

- Because it is applied as a liquid, it conforms to any bunker configuration.
- 2. Cures in 24 hours or less.
- 3. Cured product is inert-environmentally friendly.
- 4. Economical.
- 5. Easy to apply.
- 6. Permanent. It is essentially plastic.
- 7. No more fabric to snag, tear or fail.
- 8. Being used on new and existing courses.
- 9. Call for references.



## Klingstone, Inc.

U.S. or Canada 800-942-5151 International 828-456-9970 Fax 828-456-9699 E-mail: info@klingstone.com website: klingstone.com

See us in booth #2810 in Atlanta

#### **Real-Life Solutions**

Continued from page 76 there with some sand and level the area. It also eliminates some of the trim work you might normally have to do around signs."

Minimizing the amount of equipment is key, says Steve Tyler, western regional sales manager with Standard Golf. "Too much stuff on the tee box is simply not attractive, even though I sell product," adds Tyler, who was a superintendent for 18 years before joining Standard Golf.


Tyler suggests mowing tees four times a week.

"Tees are as important as the putting surface when it comes to how they are trimmed," he advises. "You can use a different striping pattern every few days to make your course look a little more professional. If you're mowing parallel with the fairway one day, do the same with the tees. If you're mowing across the fairway, then mow across the tees. Tee boxes should be uniform with the rest of the course."

Like Garske, Tyler urges superintendents to keep all accessories clean.

"Change the soap and clean the ball washers three or four times a week," Tyler says. "Change the tee towels three times a week. Disposable towels only cost about 10 cents apiece.

"Rather than just dumping the garbage, the receptacles should be brought in every couple of weeks and power-washed," Tyler adds. "Just dumping them doesn't get everything out, particu-



larly in the summer. It's not has the kind of thing that costs have you a lot of money, just a ta

less grass to maintain," he says.

little time." For ladies' days or tournaments, Tyler suggests temporarily replacing the regular tee markers with small flower pots from local nurseries. Use a hole cutter and set the pot in the ground. The flowers can be given away at the luncheon or at the end of the event.

"That's always a big hit and gives you some color out there," he adds.

Steve Swanson, superintendent at Siena GC in Las Vegas, needed to address the amount of play and inadequate size of some of his tee boxes. In the past year, he's expanded or added six tees to improve playability. "To keep it affordable, we've done everything inhouse, from design to construction to finding soil," he said.

Previous agreements with course architects require many facilities to bring in the original designers to expand or build new tees, Swanson says. Siena had no such agreement, which saved a considerable sum in design expenses.

"This was the first time I

had constructed a tee box," he says. "It's not a difficult task. It's really a matter of making sure the design blends with what the original designer had. That's not something you can teach. It's more a matter of feel."

Sometimes superintendents need to purchase additional materials to spruce up their tees. But they don't have to cost an arm and a leg.

Tour Golf of Wellington, Fla., sells in-ground, granite distance markers for \$25 apiece. Measuring 5 inches by 7 inches and buried 4 inches deep, they have a polished face with the yardage distance engraved on them. "Typically, we sell 90 to a course," said Tour Golf representative Julianne Eubank. "That's \$2,250. They are classy looking and last a long time. We sell bronze distance markers that are about double the price of granite."

Standard Golf recently introduced a new distance marker made from recycled automobile tires that's good for the environment, Tyler says. They come in different colors to designate different tees. They measure 8 inches in diameter and sit flush with the ground so they can be used on tees or fairways. Those interested in environmental stewardship and saving money may be interested in Par Aide's new water-cooler stations, trash receptacles and divot boxes made of recycled materials, according to Par Aide Sales Manager Dan Brown.

Standard Golf offers seven or eight different styles of tee markers. Prices range from \$6 to \$13, with personalized ones as much as \$20.

"Pick one that's clean and easy to repaint annually or semiannually," Tyler recommends. "The personalized ones should be cleaned every day. Courses don't always take care of their accessories like they should. Some superintendents make their own tee markers, but you have to weigh the difference between what it costs you in time and materials vs. what it would cost to just buy them."

Broken-tee caddies are becoming increasingly popular, particularly on par-3s, Tyler notes. Providing golfers with a place to deposit broken tees improves tee box appearance and can reduce mower damage.

Blais is a free-lance writer from North Yarmouth, Maine.

# SEPARATED AT BIRTH

## (WELL, ALMOST.)

The Articulator by Lastec and the racecar share many of the same qualities. Both are sleek, fast, and born in Indianapolis. Both have unmatched maneuverability, though the Articulator is superior on berms — far better, in fact, than any other mower in the world. Both also feature a low center of gravity, with superb engineering. Of course, the racecar can hit speeds of up to 230 mph. But for mowing roughs, the Articulator gives you the speed you need, with a reasonable price tag to boot. So before buying your next rough mower, take the Articulator for a test drive.



3696



721XR

521XR

## Visit Lastec at GCSAA. Booth 5334.

To contact your local dealer: **317.808.0811** 

Visit our website: www.lastec.com



For a World That Isn't Flat

by LASTEC

CIRCLE NO. 140

## **Pump Station Maintenance**

Experts suggest you keep it clean and test its performance to ensure uninterrupted performance during the irrigation season

#### BY FRANK H. ANDORKA JR.,

**Managing Editor** 

smooth-running irrigation system is central to keeping turf alive and healthy during the height of the golf season. Consequently, most superintendents do a test run to make sure all the system's heads are working and perform necessary maintenance.

One piece of the irrigation system that often gets overlooked, however, is the pump station. Although it drives everything else, it's usually far down on the list of tasks superintendents perform during the spring.

But experts say taking care of the pump station is just as important. Here are a few tips on how to get it in shape before the season begins.

#### **Develop a performance baseline**

If they haven't done it already, superintendents should run a test early in the season to see how the pump station is functioning, says Brian Vinchesi, president of Irrigation Consulting in Pepperell, Mass. The test should consist of turning on a set number of sprinkler heads at the same time and measuring the water pressure and the gallons-perminute rate.

"Once this baseline is established, you can turn on those same sprinklers and compare the numbers to what you saw earlier," Vinchesi says. "If you see a significant drop in either number, it should raise red flags about the overall performance of your pump station."

Michael Krones, president of Hydro Designs, an irrigation consulting firm in Frederick, Md., says superintendents should log these figures so they can make side-by-side comparisons over a period of years.

"Expect a pump station to deteriorate slowly over time, but look for significant decreases from one season to the next,"



#### Irrigation is a major investment...

# Be Sure.

Professional members of the American Society of Irrigation Consultants have passed an extensive peer review and qualification process. Working with an ASIC member gives you the confidence that a highly-qualified irrigation consultant is on the job, helping to protect your interests and your investment.

Contact ASIC to find a consultant near you.



American Society of Irrigation Consultants 221 NORTH LASALLE ST. CHICAGO, IL 60601 312.372.7090 FAX: 312.372.6160 WWW.ASIC.ORG