Cardinal Rules

A list to live by - from A to Z

A — Attitude determines altitude.

B — **Big Picture**. Always see it and take it in at all times. This allows you to better perform the many tasks you face daily. **Editor's note**: With a little help from his friends (about 30 of his peers), Lee Griffin, assistant superintendent at the Country Club of Johnston County in Smithfield, N.C., created this A to Z list that superintendents should strive to adhere to in their work and daily lives.



C — **Communicate**, communicate, communicate. You can never overcommunicate to your employees, golfers or employers.

D — **Duck** ... when someone yells, "Fore!

E — **Employees**. Always hire the best, pay them fairly and treat them well.

F — **Family**. You married your wife, not your course.

Continued on page 82



Caretakers of the Game



CGCS

- Steven W. Renzetti Ouaker Ridge G.C. Consulting Agronomist, ditioning. LPGA Tour

In the history of golf course maintenance. several significant developments have altered either the way we perform our jobs or have raised the bar on course con-

believe that no event has had

a more direct impact on putting green quality than the mass conversion from metal spikes to plastic cleats.

"...no event has had a more direct impact on putting green quality ... than the mass conversion from metal spikes to plastic cleats."

Golf course superintendents were the most passionate among those groups that initially embraced the use of plastic cleats over metal spikes. On the surface, we saw the benefits of better looking greens and healthier plants. Once golfers could see the incredible changes that alternative cleats brought to the game, they joined superintendents in supporting this major makeover.

Over the past decade, golfers have benefited from vast improvments in ball and club technology. The game is different because of them. But golfers, and we as superintendents, are acutely aware of the incredible gains brought to the game from the advent of plastic cleats.



Cardinal Rules

Continued from page 81

G — **God**. After all, we're taking care of His creation.

H — Honesty. It's always the best policy in any situation.

I — It. It's only grass, and it will usually grow back.

J — Job. Do your best at your job, but remember — it's just a job.

K — Know. Don't be afraid to say, "I don't know." It's not your job to know everything but to know someone who does know an answer.

L — Listening. God gave us two ears and one mouth. That should be a hint.

- Mountain. Is this the mountain M you're willing to die on? Too often, we make too much of the little things and fight for something that's trivial.



N — Never. Never think that you can't improve.

0 - Organization. This is vital in presentation. How you keep your shop and your personal belongings in order says a great deal about the kind of person you are. Plus, you'll be able to find what you need when you need it.

P --- Politics. Try hard not to get involved with politics.

Q — **Quiet**. "At times, it's far better to remain silent and be thought a fool, than to speak up and remove all doubt," Abraham Lincoln said.

R — Records. You can never keep enough records - pesticide, financial, employee, work, weather, etc.



S - Sod. Green side up.

T — Treat. Treat others the way you want to be treated.

U — **Unity**. Promote unity with the pro, general manager, green chairman and other golf course staff members.

V — Visible. Be visible to employees, golfers, media and employers.

W - Walk. Walk your greens daily and your course weekly.

X— Xample. Lead by example.

Y — You. You can make a difference. You have the same 24 hours in a day that Helen Keller, Albert Einstein, Franklin D. Roosevelt and Donald Ross had.

Z — Zest. Have a zest for life and your job.

If you'd like to add to the list, we'd love to hear from you. You can e-mail your responses to laylward@advanstar.com or fandorka@advanstar.com

Preparing Soil for Summer's Wrath

Using humic substances to establish organic material in the soil is a practice that might just determine whether a course's tees and greens survive summer's wrath.

Humic substances improve root system

BY KEVIN HATTORI

"Readiness is all." (William Shakespeare, poet and playwright)

"Be prepared." (Lord Baden-Powell, founder of the worldwide Scouting movement)



hakespeare and Baden-Powell might have made good superintendents. After all, most superintendents would agree

that being ready and prepared is better than reacting to crises.

Summer's stresses will make their annual appearance at some point this year, and superintendents who are prepared for their onset will fare better than ones who are not. With many areas of the country already facing drought, many superintendents are casting a wary eye towards June, July, August and beyond.

Fortunately, there are ways to get turfgrass ready for what is on the horizon. Since the foundation you lay for your turf determines how it responds later, it is critical to take the right steps now to build a strong one.

The goal of any nutrition program should be to create the healthiest possible environment for turf. Using humic substances to establish organic material in the soil is a practice that might just determine whether a course's tees and greens survive summer's wrath.

Using moderately heavy rates of a *Continued on page 85*





With Acclaim[®] Extra, Whatever stage crabgrass you've got, it's gone.

And for as little as \$15 per acre, Acclaim Extra can help

control costs, too. As crabgrass gets bigger, it gets harder to control. Most postemergent herbicides can't keep pace, but Acclaim[®] Extra can. So even if you've missed the one- or two-tiller stage, Acclaim Extra can still control the crabgrass–and with just one application.

Unlike postemergents that have just one application rate regardless of the crabgrass leaf stage, Acclaim Extra provides you with a range of rates—treat when the crabgrass is young and you can save a lot of money. Up to the two-leaf stage it'll take just 3.5 ounces of Acclaim Extra per acre, and your cost will be only about \$15 per acre. Even at the two-tiller stage, Acclaim Extra is still a bargain at around \$80 per acre.*

Regarding safety, Acclaim Extra won't damage most ornamentals or desirable grasses like Kentucky bluegrass, perennial ryegrass and fescues. It will control a range of undesirables, including goosegrass and other annual and perennial grassy weeds. Flexibility? Acclaim Extra can be tankmixed with many other products, including fungicides, insecticides, and fertilizers.

Spend less. Get better results. Make Acclaim Extra your treatment for crabgrass at every stage.

* based on a recommended retail price per gallon.

Acclaim Extra

Aventis Environmental Science USA LP / Chipco Professional Products / 95 Chestnut Ridge Road / Montvale, NJ 07645 / 201-307-9700 / www.aventischipco.com Chipco and Acclaim are registered trademarks of the Aventis Group. Always remember to read and follow label directions carefully. ©2002 Aventis.

Continued on page 83

good organic soil amendment and a biostimulant will provide a suitable, clean soil structure in which turf can grow. Humic substances improve older, push-up greens and tees by increasing the soil's water holding capacity and its ability to resist compaction during a drought. Humus actually alters and rearranges soil platelets to increase air and water penetration.

In addition to re-establishing always-important organic materials in the soil, humus increases cation and anion exchange characteristics, processes that flush out excess chemical salts in the soil. This is espe-

Adding organic materials to poor soils will improve both soil health and plant quality.

cially important since these salts, which come from multiple sources (poor quality water, pesticides and synthetic fertilizers), can cause phytotoxicity, especially during hot summer months.

On the other end of the spectrum, sand tees and greens are notorious for their inability to hold water, especially near the surface, where the rate of evaporation is high. Humic substances are valuable for combating this phenomenon, since they encourage deeper rooting and increased root-mass development. This is especially important when the summer months arrive, as existing root masses actually decrease during times of heat and drought stress. In short, the root system your turf develops prior to the summer will greatly determine its ability to survive. A healthier root system also provides better development and improved overall plant vitality.

Applications of organic substances will also help the existing beneficial microbes in the soil. Good organic materials supplement the soil, in turn providing a food source for beneficial microbes and supplying them with the nutrients they need to survive and flourish. Clusters of organic material actually encourage the growth of beneficial microorganism colonies, which compete with fungal diseases. Increased microbial activity also hastens the breakdown of thatch constituents, demineralization and frees previously bound nutrients, which can reduce the amount of synthetic fertilizer the turf will require.

Organics also increase the plant's

ability to absorb nutrients through the roots. They have also been shown to influence critical metabolic processes like turfgrass root-tip development, respiration and photosynthesis.

Adding organic materials to poor soils will improve both soil health and plant quality. Using good sources of humus will provide your tees and greens with soil much closer to what nature first intended them to have. That combination will give your turfgrass a much better chance to survive the brutal summer months.

Kevin Hattori is director of public relations for Growth Products, a manufacturer of liquid fertilizers, micronutrients, organics and a microbial inoculant. He can be reached at khattori@growthproducts.com.



Real-Life Solutions

Stable Environment

Slow-release fertilizer helps maintain healthy turf on a high-traffic course

BY MICHAEL KARDELIS

aintaining a topnotch golf course while being

kind to the environment is tough enough. When you throw in high traffic, it's enough to give a superintendent a migraine.

Memorial Park GC in Houston handles 70,000 rounds per year, almost double the national average for 18-hole municipal courses. Superintendent Jason Harsh had to devise a creative fertilizer strategy to handle the volume of golfers, remain environmentally friendly

Problem

A high volume of golfers, combined with a commitment to environmental sensitivity, makes creating an adequate fertilizer schedule difficult.

Solution

Stabilized nitrogen fertilizers provide a source of nitrogen that can be applied yearround once a week to provide the turf with proper nutrition despite being overrun with golfers nearly every day. Fertilization creativity is a must for a course that handles 200 to 300 rounds per day, as Memorial Park CC in Houston does.

and provide his turf with proper nutrition.

"Providing an enjoyable and environmentally friendly course is sometimes difficult with a course that handles this many rounds of golf," Harsh says. "But it can be done."

The problem

Harsh served as assistant superintendent at Memorial Park for one year before taking over as superintendent in June 1997. The grounds crew had been struggling with growing and maintaining turf amid almost constant play. "Few people have



been exposed to the problem of accomplishing any maintenance on a golf course that sees 250 to 300 rounds each day," Harsh says.

Heavy tournament schedules and adverse weather tacked on additional complications. Harsh faced a challenge to create a fertilization program that would meet the Memorial Park superintendent Jason Harsh says it's a plus that stabilized nitrogen doesn't depend on soil microbes to break it down.

nutritional needs of the turf while working around the golfers.

"It's a big challenge to produce quality turf," Harsh says. "As most superintendents know, we have only a limited time to fertilize."

With so many pressures on the turf program, Memorial Park needed immediate attention.

The solution

Targeting year-round color and constant growth as top priorities, Harsh looked for a fertilizer with a stabilizednitrogen base.


Stabilized-nitrogen products improve nitrogen efficiency by means of a urease inhibitor and a nitrification inhibitor. The inhibitors modify soil chemistry to extend nitrogen availability. Although stabilized-nitrogen products provide all the benefits of slow-release fertilizers, manufacturing economies make them less expensive than organic, coated and complexchain products, according to Al Nees, vice president of turf and ornamental sales for Agrotain International, a company that manufactures stabilized-nitrogen products. Since they function like slow-release products, superintendents can make fewer applications vear-round.

To meet his needs, Harsh chose UMAXX, an Agrotain product that combines N (n-Butyl) thiophosphoric triamide (NBPT) and dicyandiamide (DCD), which are both inhibitors. NBPT is a urease inhibitor that stops nitrogen volatilization, while DCD keeps the nitrogen in its ammoniacal form longer, which plants absorb more easily. DCD also keeps the nitrogen in the soil longer and prevents leaching and denitrification.

The product doesn't rely on outside agents like water or heat to release its nutrients. Instead, it works in tandem with nature to keep nitrogen in a usable form longer in the root zone. As a result, Harsh can apply less fertilizer.


Harsh uses both granular and liquid applications of stabilized nitrogen to fertilize his course. Because so many rounds are played at Memorial *Continued on page 88*

02002 TopPro



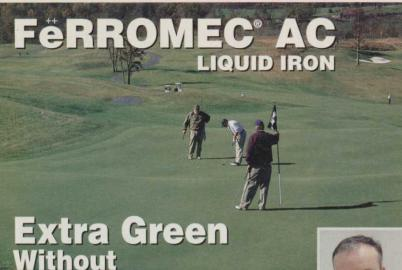
Take out Dollar Spot with Curalan EG.

Seeing spots? Curalan EG erases Dollar Spot and other eyesores better than any other fungicide today. A single application gives you up to 28 days of protection — almost four times longer than other treatments. Which means greater value. And definitely fewer spots. To find the distributor nearest you, log on to our Web site.



topprospecialties.com

Curalan is a registered trademark of BASF Corporation.



The 17th Green at Kemper Sport's New Championship Course, Opened in 2000

0

"Maintaining dense, uniform grass is our No. 1 goal, but I try not to stop there," says Bart Miller. "The 'elite turf' appearance I strive for



BART MILLER, GCS WHISKEY CREEK GOLF CLUB Ijamsville, MD

requires a darker green, vibrant turf color," Bart adds, "and applying Ferromec[®] AC Liquid Iron is the easiest, surest and safest way I know of for getting it."

Another thing the Whiskey Creek superintendent likes about fine-tuning his turf color with Ferromec AC: This liquid iron promotes no significant topgrowth. "It avoids problems like you see when plants are all pumped up from too much N," Bart explains.

The combination of sulfur, iron and urea in Ferromec AC is remarkably fast acting. "I can send the sprayer out this morning and be looking at visibly darker grass tomorrow maybe even today!," Miller said.



In actual practice, much of his liquid iron is applied in tank-mixtures . . . because Ferromec AC is compatible with so many other materials sprayed at Whiskey Creek. When a sprayer heads onto the course there's a pretty good chance it has some Ferromec AC in the tank.

See the Ferromec AC difference yourself.

Questions? Let's Talk 1-800-821-7925 www.pbigordon.com



5-2002/10465

Always read and follow label directions.

© 2002, PBI/GORDON CORPORATION. Ferromec is a registered trademark of PBI/Gordon Corporation. **Real-Life Solutions**

Continued from page 87

Park each day, he has only one day per week to complete the entire process.

"I can put down a stabilized-nitrogen fertilizer anytime of the year, and it doesn't need to be watered in right away. It isn't dependent on soil microbes to break it down. That's a plus."

As committed as he is to meeting the challenges of healthy turf, Harsh believes passionately in environmental friendliness. He is an active member of the Audubon Signature Program, which promotes wildlife conservation and habitat enhancement. He's proud of the biodiversity on his course, so the reduced leaching properties of stabilized nitrogen also appeal to him.

"Our course provides a place for wildlife to live and players to enjoy rounds of golf, while still being environmentally friendly," Harsh said. "The consistency of the products that I use



Stabilized nitrogen's reduced leaching properties appeal to superintendent Jason Harsh, who's proud of the course's biodive

and involvement from management help keep my course in the best environmental condition possible."

Harsh is proud of the professional appearance at his course, and he believes stabilized nitrogen helps create it. Continuing to uphold the top-notch look of the course with environmentally oriented practices will always be a top priority.

The author of this article, Mike Kardelis, is a public relations writer for Nelson Schmidt, a Milwaukee-based advertising and public relations firm. He can be reached at mkardelis@n-s.com.

CIRCLE NO. 145

TURFGR SS TRENDS

Section II • Volume 11, Issue 5 • May 2002

STINGING INSECTS

Simple Strategies Manage Stinging Insect Threats

By Jody Gangloff-Kaufmann

nderstanding and managing stinging insects is an essential component of recreational safety that is often overlooked until emergencies arise. Stinging insects, including yellow jackets, paper wasps, hornets, fire ants (and some bees), are among the most significant of public health pests. Many people are severely allergic to stinging insect venom. Each year, over 500,000 people enter the emergency room with allergic reactions to venomous insect stings. Up to 150 people die each year. Stinging insects are commonly encountered in the suburban landscape,

Athletic fields, golf courses and parks offer ideal habitats for native and invasive species of wasps that pose a threat to human health.

on or near buildings, in recreational areas, in parks and on golf courses.

Like many pests of landscape and turfgrass, stinging insects must be managed for the safety and pleasure of those enjoying recreational areas. A proactive approach, using an integrated pest-management (IPM) strategy, is the best method. This article will focus on common vespid and sphecid wasp pests of recreational grounds and offer tools and ideas for wasp management and prevention.

Athletic fields, golf courses and parks offer ideal habitat for native and invasive species of wasps that pose a threat to human health. Suburban environ-

ments are "ecologically disturbed" and may therefore have more pest problems in general. These areas are patchy in composition, with woodlots adjoining fields, ornamental plantings and man-made structures. Together, they provide a variety of habitats in a small area. Suburban environments often contain both natural and man-made resources, such as food and raw materials required for nest making. Most wasps are opportunistic in their choice of nesting areas.

One invasive species is highly successful in surviving in conjunction with human activity, nesting on structures and scavenging in garbage as well as landscapes. Yellow jackets and paper wasps are efficient predators of many common insects considered to be landscape pests, such as cutworms. Protein is their nutritional requirement as young colonies multiply in early summer and can also be scavenged from rubbish and food waste. However, as summer wears on, sugary food sources left behind by humans are a more powerful attractant for hungry wasps.
 Parks, golf courses and other recreational areas usually experience a surge in wasp problems in late summer. As a result, abundant and aggressive yellow jackets near the


₹ concession stand can repel or, in the worst case, seriously injure the public.

www.turfgrasstrends.com

IN THIS ISSUE

- **Seashore Paspalum Offers Alternative for the Future** Species shows promise on golf courses that use alternate water sourcesT7
- **New Breeding Technology Speeds Innovations to Market Discoveries help producers** create better varieties T14

OUR SPONSORS



www.BayerProCentral.com 888-842-8020



www.AndersonsGolfProducts.com 800-225-2639



www.scottsco.com 937-644-7270



www.textronturf.com 888-922-TURF

TABLE 1

Table of characteristics of some common stinging insects.

Species	Common name	Size Color	Colony style	No. of workers
Vespula germanica	German yellow jacket	10-16 mm Yellow/black	Void nest	Can be thousands
V. vulgaris	Common yellow jacket	10-16 mm Yellow/black	Void nest	Can be thousands
V. maculifrons	Eastern yellow jacket	10-16 mm Yellow/black	Void nest	Can be thousands
Polistes dominulus	European paper wasp	16-20 mm Yellow/black	Umbrella	Under 200
P. fuscatus	Common paper wasp	16-20 mm Brown/black	Umbrella	Under 200
Dolichovespula arenaria	Aerial yellow jacket	<15 mm Yellow/black	Enveloped ball, small	Lower than Vespula spp.
D. maculifrons	Baldfaced hornet	15-20+ mm Black/ivory	Enveloped ball, large gray color	100-400
Vespa crabro	European hornet	20-35 mm brown, yellow	Enveloped ball, large brown color	200-1,000
Sphecus speciosus	Cicada killer wasp	25-40 mm brown, black, yellow	Single burrows often in clusters	Solitary
Scolia dubia	Scoliid or digger wasp	20-40 mm black w/ yellow spots	Single eggs laid on scarab grubs	Solitary
Apis mellifera	Honey bee	11-15 mm honey brown	Void nest	20,000- 80,000

Scouting is an important component of an effective pre-damage grub control program because of the variation in application timing among grub species. For best results, identify the grub species on your course and treat accordingly. Additional problems ensue in and around golf courses and athletic fields. Several varieties of ground-nesting wasps and bees may infest these areas.

Cicada killer wasps, scoliid or digger wasps, and a variety of ground-nesting wasps and bees are a few of the typical inhabitants. Although these insects are relatively less dangerous, they may be highly visible and generate anxiety for players and spectators of an event.

Traditionally, pest managers have taken a simple approach to wasps: Treat them immediately with a pesticide. Since only a small amount of insecticide is usually applied, this method is still widely used.

Many practitioners have never required new approaches to wasp management. However, as many municipalities, school districts and other public institutions shift to low-risk pest management policies, old-fashioned common-sense methods and innovative new technologies will become more valuable and widespread.

The importance of sanitation

Among the most important steps to creating a pest-free environment is sanitation. Vespid wasps (which include yellow jackets, paper wasps and hornets), like other public health pests, are scavengers and become a problem in places where human activity occurs outdoors. Simple adjustments to food and garbage handling, combined with other techniques, can alleviate problems with wasps.

Tight-fitting lids or swinging doors should always be secured on trash receptacles. Use a good-quality bag inside that will not break or leak, change bags each time trash is emptied, change trash at sunset (also prevents vertebrate pest problems) or twice a day in early afternoon and at dusk. If the trash cannot be changed frequently, place



Jacobsen[®] Delivers the Championship Look, Feel and Play. Call Your obsen Dealer

LF-3400

5-GANG LIGHT FAIRWAY MOWER 100" Tournament-Quality Cut

- Lightweight mower with heavyweight durability. 31 hp or 44 hp Kubota® turbo diesel.
- 22" units with 7-blade, 5" reels hug fairway contours.
- Sure-footed 2- or 4-wheel drive.

LF-4675/4677 7-GANG LIGHT FAIRWAY MOWER

12-Month

Financing Now

High-Productivity, Extra-Wide, 140" Quality Cut Powerful, 44 hp Kubota[®] turbo diesel. Only 7-gang with 22" cutting units in 5" or 7" diameters. 5-, 9- and 11-blade reels for any turf condition. Standard 4-wheel drive and power steering.

- Standard tilt wheel and joystick controls.

Supe F-1880

Productive, 80" Greens-Quality Cut on Uneven Fairways

The industry's lightest 5-gang mower minimizes compaction. Sure-footed 2- or 4-wheel drive. Powerful, 26 hp diesel. Cuts up to 5 acres/hour. FlashAttach[™] reels.



ented Turf Groomer impro

TEXTRON

For more information or the name of the dealer nearest you, call 1-888-922-TURF or visit us at www.textronturf.com.

Precision Cut. Legendary Performance. CIRCLE NO. 151



Digger or scoliid wasps hover in large numbers around grassy areas in search of turfgrassinfesting white grubs.



The Andersons, the leader in small particle technology, stress the importance of particle sizing and uniformity in our quality formulations.

Check out our product offering at www.Andersons GolfProducts.com

T4

more receptacles around to prevent overflow. Incorporating these techniques into your current waste-management plan can greatly reduce stinging insect problems.

Large trash receptacles, such as dumpsters, should be placed away from human activity and buildings. When this is not an option, hosing or power washing dumpsters and nearby pavement once or twice a week is effective. A school district on Long Island began washing emptied dumpsters with dilute ammonia water to help cut down residue. The district reported that yellow jacket problems had diminished, although the effect did not last more than a couple of days.

When the staff combined quality trash bags, tight-fitting lids, and trash receptacle cleaning, it was able to manage dumpster wasps without the use of pesticides.

Modify the pests' habitats

The suburban environment offers abundant locations for wasp nesting and advantages such as lower predation, warmth and nearby food sources.

Careful scrutiny of structures, including fences and outdoor objects, will reveal nest sites or entry ways into structural voids. Yellow jackets tend to occupy voids in walls and doorways, in trees, abandoned cars, under railway ties and inside rodent burrows. Paper wasps will use various cavities and tend to build a nest near the entrance.

Open fence pipe ends are favored nest sites for paper wasps. Larger nests will be found underneath or within eaves and under metal flashing. Nests are constructed mainly in locations receiving ample sunlight.

Check for patterns of use by paper wasps. Old and new nests will be found in ideal locations year after year. Following detection and treatment or removal of the nest, elimination of the void or nest area by sealing, filling, or blocking is critical to reducing future problems. Be creative when changing the habitat.

Vinyl siding, hardening foam, screen, paint, caulk and steel wool are some materials that can discourage nest building. Building maintenance is clearly a key component of pest control and some buildings will need minor renovations to alleviate pest problems long term.

Naturally occurring harbors can be more difficult to modify. Rodent burrows will continue to turn up as long as mice, rats and larger mammals live on the grounds. When an abandoned rodent burrow or one occupied by ground-nesting yellow jackets is located, it should be filled with fine *dry* sand, preferably at night. If occupied by yellow jackets, the process may need to be repeated several times because some yellow jackets will dig their way out.

Hornet nests built close to the ground in sensitive areas should be approached at night, bagged and frozen or treated. When nests appear high in trees, don't bother.

Sandy dry areas that attract cicada killers, such as playgrounds and sand bunkers, can be fitted with hardy landscape cloth buried 4 to 6 inches below the surface. Regular overhead irrigation during the window of cicada killer activity (mid July through late August) will discourage females from burrowing in the area. Since cicada killers prefer bare soil areas, planting turf in bare spots will also reduce their numbers. Cicada killers are beneficial insects that should be managed only when absolutely necessary.

How to trap them

Many styles and brands of wasp traps have been marketed in recent years. Some use wet foods as attractants and others have dry foodbased chemical attractants. There is certainly a place for trapping in any wasp management program. Traps have been found to capture yellow jackets and paper wasps in great numbers, along with a smaller number of hornets. They can be used to monitor the types and relative numbers of wasps in an area early in the season and help control wasps later on.

To optimize trapping, find a good location. Sunny places away from the nest are optimal. Choose the best bait for the locality. Try a variety of baits. Beer, grenadine, pineapple or apple juice, and fruit punch have great attraction, as well as the syrup from canned peaches and pears.

Every situation is different and guaranteed to change over time, so the baiting may need adjustment. Baits are especially handy when facing a problem that doesn't originate on the property you own or manage, but won't be effective when an alternate and more attractive food source is nearby.

Combining traps with sanitation makes both strategies more effective.

ADVERTISEMENT

Granular Fungicide Carriers and DG Pro[™] Technology

n recent years, the golf industry has become increasingly aware of the value of playing on wellmaintained, smooth, fast greens, and the demand for such surfaces across the country continues to grow. In order to satisfy this increased demand for premiumquality playing surfaces, leading manufacturers have responded by reducing particle sizes for granular products, and by developing new control product carriers that disappear quickly into the turf canopy with a minimum of water. Particle size is very important, but the ability of the active ingredient to move off the carrier quickly is critical for effective disease control. State-of-the-art granular products from The Andersons provide both benefits. These technological developments enable granular products to be safely and uniformly applied, even to the lowest-cut turf.

Granular fungicide carrier technology has evolved over the years from clay to corn cob to pulp to the latest innovation from the Andersons — DG Pro Technology. DG Pro, a proprietary water dispersible particle, represents a real breakthrough in granular carrier technology. DG Pro will be available in a variety of particle sizes ranging from SGN (Size Guide Number) 75 for low-cut greens to SGN 150 for fairway applications.

DG Pro[™] technology is superior to other granular carriers for several reasons:

Particles dissolve and become invisible after four to five minutes of irrigation or contact with dew. Mower pickup is virtually elimi-

DG PRO™ TECHNOLOGY



100 SGN Particle +

Water

56,000 Dispersed Particles

ORDINARY CARRIER GRANULE



100 SGN Particle +

One Wet Particle

nated following irrigation or dew contact.

- Distribution of active ingredient is improved with over 56,000 dispersed particles per granule.
- More particles per square inch helps improve the efficacy of fungicide treatments.

Particles are designed for minimum dust and drift to improve applicator and non-target safety.

The Andersons will be converting several granular fungicides to DG Pro beginning this spring. Fungicide VII (Triadimefon), Insecticide III (Chlorpyrifos), Golden Eagle, (Myclobutanil) and Systemic Fungicide (Thiophanate-Methyl) are slated to be among the first products to utilize this new technology.



DG Pro is a registered trademark of The Andersons Technologies Inc.



The paper-nest building wasps are aggressive defenders of their hives.

Pesticide use

Conventional pesticides used to control stinging insects include carbamates and, more commonly, pyrethroids, in dust and/or aerosol formulations. Aerosols are often applied to hornet and yellow jacket nest openings or directly to paper wasp nests. Dusts are used in voids. Both have residual effects that result in quick reduction or elimination of wasp nests. However, many practitioners are making a conscious effort to find lower-risk solutions.

Botanical sprays, including mint oil and a patented hexa-hydroxyl formulation (derived from plant oils), are among the compounds available to replace traditional sprays in municipal pesticide phaseouts in New York, for example.

A dust formulation of the hexa-hydroxyl product is also exempt from EPA pesticide labeling due to its food-grade ingredients. Approved for stinging insects, it has insecticidal *and* repellent qualities.

Other products include dust and spray formulations of pyrethrins. Whether lowering pesticide use is the goal or not, pesticides should always be combined with sanitation and habitat modification for more permanent and reliable pest control.

Precision wasp baiting has been tested in places where invasive wasps are wreaking havoc on local ecosystems. The technique may have possibilities in the United States as a way to reduce or eliminate nests from highly sensitive areas.

Biological control, using commonly occurring insect pathogens, is another potential low-toxic solution, though care must be taken when using generalist insect pathogens so as not to infect non-target organisms. Researchers are investigating the potential of fungi for wasp control.

Educate your patrons

In many cases, nothing can or should be done to completely eliminate wasps. In fact, elimination is an unrealistic goal in most pest management situations. Educational tools can pick up where pest management leaves off, helping the public to understand how they can further lower their risks. The educated customer can be an ally, particularly if he or she supports your efforts to reduce pesticide inputs.

As we attempt to improve pest management and reduce environmental and human health risks from the use of pesticides, we must also weigh the risks posed by certain pests themselves.

Stinging insects can be life threatening to some but may only be a nuisance to others. Managing wasps in a proactive and safe way, an IPM way that integrates various tools, ensures that the needs of many are met and the goals of protecting human health and the environment are also reached.

Jody Gangloff-Kaufmann, Ph. D., is an entomologist and IPM specialist with the Cornell University Community IPM Program. Based in Long Island, N.Y., her work focuses on development and implementation of pest management programs that reduce reliance on pesticides, particularly in school and municipal settings. Recent collaborative projects include evaluation of integrated and alternative methods of stinging insect management.

REFERENCES:

Akre, R.D. and A.L. Antonelli, 1991. "Yellow jackets and Paper Wasps." Washington State University Extension Service, Extension Bulletin 0643.

Akre, R.D., A. Greene, J.F. MacDonald, P.J. Landolt, &H.G. Davis. 1981. "Yellow jackets of America north of Mexico." U.S. Department of Agriculture Handbook. 552.

Bennett, G.W., J.M. Owens, R.M. Corrigan, 1997. "Ants and Other Hymenopterous Pests, Chapter 9," pp. 183-214. In *Truman's Scientific Guide to Pest Control* *Operations*, Purdue University/Advanstar Communications, Cleveland.

Handbook of Household and Structural Insect Pests. R.E. Gold and S.C. Jones eds., Entomological Society of America, Lanham, Md.

The American College of Allergy, Asthma & Immunology Web site http://allergy.mcg.edu

Landolt, P.J., 1998. "Chemical attractants for trapping yellow jackets Vespula germanica and Vespula pensylvanica (Hymenoptera: Vespidae)." *Environmental* Entomology. 27 (5): 1229-1234

Harris, R.J. and N.D. Etheridge. 2001. "Comparison of baits containing fipronil and sulfluramid for the control of Vespula wasps." *New Zealand Journal of Zoology* 28: 39-48.

Harris, R.J., S.J. Harcourt, T.R. Glare, E.A. Rose, T.J. Nelson. 2000. "Susceptibility of Vespula vulgaris (Hymenoptera: Vespidae) to generalist entomopathogenic fungi and their potential for wasp control." *Journal of Invertebrate Zoology*. 75: 251-258.

Seashore Paspalum Offers Alternative for the Future

By Ronny R. Duncan and R.N. Carrow

Beginning with funding from the USGA in 1993, a dedicated effort was initiated to genetically enhance seashore paspalum for golf course use.

The grass has been around for centuries, actually evolving on sand dunes exposed only to ocean water in South Africa. It's somewhat ironic that this grass evolved in the same country as the African bermudagrass, but was never recognized for anything other than its ability to grow in salt-affected environments. Seashore paspalum was duly noted as surviving the saline and moist habitats that dooms most bermudgrasses.

Legendary turf professor O.J. Noer was instrumental during the 1950s for moving the grass around the southeastern United States and Hawaii. A renewed effort occurred during the 1970s and 1980s with the import of cultivars from Australia. Worldwide movement of this grass has been documented (Duncan and Carrow, 2000).

Beginning in 1993, a systematic breeding and management research program was started at the University of Georgia-Griffin to

Promising ecotypes were sent to golf courses for the "final exam" to determine performance in a real-world situation.

fully exploit the potential recreational use of this species for golf courses on salt-affected sites where other warm-season grasses have failed. It can also be used in places with alternative non-potable water resources, including effluent and brackish sources. Because of these stress challenges and increasing need for water conservation and environmental stewardship, simply releasing new cultivars was not sufficient. A parallel management protocol program was instituted.



The research

Initial breeding efforts at the University of Georgia started at the same point at which most breeding programs involving a "new" grass do — assembling a collection of ecotypes from around the world, followed by implementation of an evaluation program to assess the turf traits and the true genetic potential of the species.

At the same time, mother nurseries were established in Griffin, Ga., to start looking at the ecotypes in turf-plot situations. We exposed the plots to rotary mowers and eventually reel mowers when the plot sizes increased to simulate green, tee, fairway, landscape or sports field conditions to determine mowing tolerance and to eliminate ecotypes that produced unsightly seedheads. Drought-, acid-soil-, and salinity-tolerance studies were initiated, as well as wear and traffic studies to assess the individual ecotype levels of multiple-stress resistances.

DNA analysis studies were implemented to build a true genetic databank on the new ecotypes as compared to the old cultivars. Insect studies were initiated in concert with entomologists to determine the level of resistance to fall armyworms, spittlebugs, mole crickets and white grubs.

A parallel management-oriented program

Fairbanks Ranch CC in Rancho Santa Fe, Calif., is helping to pioneer seashore paspalum research.


FLIGHT 1989 SCHOOL, 1989 HEIGHTS CLIMBED 1995 GRUBS TREATED WITH MERIT, 2001 CLOWNS

Sorry, but with clowns, you're on your own.



Corporation has been hard at work since 1994 and is your best bet for protecting turf from grubs. MERIT gives you pre-damage control with the most effective solution from egg-lay through second instar. We're not clowning around. Fear no grub, guaranteed, with MERIT from Bayer. For more information, contact Bayer Corporation, Professional Care, Box 4913, Kansas City, Missouri 64120. (800) 842-8020. BayerProCentral.com

If, however, you want to fear no grub, then you need MERIT® Insecticide. MERIT from Bayer



ALWAYS READ AND FOLLOW LABEL DIRECTIONS © 2002 Bayer Corporation Printed in U.S.A. 02S19A0276

CIRCLE NO. 153

was instigated at the same time as the breeding and evaluation program. The initial mowing height studies included taking the heights down to one-eighth inch to find green types and to identify ecotypes that should only be mowed at fairway or rough heights. Derivatives of the old cultivars were noted for their inability to be mowed cleanly during the hottest times of the growing season and were subsequently eliminated from the program.

Establishment studies identified those types that could root and grow rapidly. Herbicide efficacy studies were instrumental in identifying the tolerance or sensitivity of each ecotype to various herbicides. Encroachment studies looked at bermudagrass movement into paspalum and paspalum movement into bermudagrass.

New experimental herbicides were tried against the cultivars. Cold-hardiness studies were used to determine the northernmost region of survivability for the specific ecotypes.



Kapolei GC in Oahu, Hawaii, benefited from greens-grade seashore paspalum. All of these preliminary trial results were used to find the one or two ecotypes with the best combination of turf traits that could be increased in volume vegetatively, since this species is planted by sprigs or sod. The promising ecotypes were sent to golf courses for the "final exam" to determine their performance in end-use, real-world situations. The result from all of this testing was the emergence of SeaIsle 1 (for fairways, roughs, tees, landscapes, sports turf) and SeaIsle 2000 (for greens and tees), with formal release by the University of Georgia in 1999.

Attributes

Great diversity exists among seashore paspalum ecotypes for all turf characteristics. Choice of cultivars with universityresearched attributes is essential. SeaIsle 1 and SeaIsle 2000 exhibit the following attributes when compared with other grasses:

• Highest salinity tolerance of all warmseason grasses — the best cultivars are true halophytes.

• Can withstand most alternative water resources with varying levels of salinity, including effluent, brackish and, in extreme cases, short-term use of ocean water with proper management.

• Superior low-light intensity tolerance involving prolonged cloudy, rainy, foggy or smoggy conditions.

• Forms both rhizomes and stolons, and readily responds to verticutting, grooming or slicing.

• Wide soil pH range of 3.6 to 10.2, but the optimum range for maximum performance is 5.5 to 8.

• Excellent drought tolerance when managed properly. The root system must be trained deep into the profile with judicious irrigation scheduling.

• Wear and traffic tolerance similar to the bermudagrasses.

• Low-mowing height tolerance, with optimum ranges of one-eighth inch for SeaIsle 2000 and .25 inches to .75-inches for SeaIsle 1. Roughs mowed above 2 inches are definite penalty roughs. Landscapes can be managed in the 1-inch to 2-inch range.

• Can be overseeded with most cool-season grasses, but the dense canopy warrants use of a verticutter to ensure good seed-soil contact for the cool-season grass.

• Capability to root and persist equally well in pure sands, heavy clays and mucks or bogs.

• Can effectively and efficiently take up heavy metals or other contaminants.

• Excellent waterlogging or low oxygen tolerance. Can be inundated for short intervals with minimal detrimental effects.

• Capable of providing an effective buffer zone between environmentally sensitive areas and less sensitive areas (fairways or roughs transitioning into wetland areas and sand-dune stabilization). • Chilling tolerance that provides prolonged color retention into the fall or winter months. Normally the last warm-season grass to go off color. SeaIsle 2000 actually has the best winter-hardiness.

• Seedheads for monostands of a cultivar do not readily produce viable seed. SeaIsle 2000 produces minimal seedheads during the growing season.

• Does not form a grain; holds the striping pattern exceptionally well.

 Looks like Kentucky bluegrass or perennial ryegrass — shiny, glassy dark green hue.

• Has a nutrient uptake and use system that is quite efficient.

Limitations

Every turfgrass has pluses and minuses, and seashore paspalum is no different. Some of the limitations include:

• Minimal shade tolerance, with similar responses to bermudagrass under tree canopies. It needs about six to eight hours of sunlight daily for good performance.

• Cold-hardiness similar to most of the hybrid bermudagrasses and actual adaptation to the southern transition zone in the United States.

• Cannot be effectively and rapidly established with irrigation water high in salinity (more than 5,000 parts per million of total salts) due to suppression of growth. Juvenile roots of all turfgrasses are sensitive to salt levels in the irrigation water, and paspalum is no different. Salinity tolerance of mature turf is substantially higher than immature turf.

• Few pesticides are specifically labeled for seashore paspalum.

• Seedheads may persist with some other cultivars that are on the market during certain months of the growing season.

• Lack of understanding the interactions among paspalum cultivars, salinity in the irrigation water, soil buildup of salts and the microenvironments on the golf course or on other sites, which necessitates specific changes in paspalum management to maximize long-term performance.

• Doesn't like to be scalped. Excess nitrogen can lead to succulence and enhanced scalping, thereby predisposing the grass to pathogen attack.

Future research and educational activities

A refinement of the management practices for greens is receiving top priority. Additional greens-type cultivars have been identified and are being increasingly produced for oncourse evaluations.

A seeded hybrid cultivar is in preliminary production and evaluation and may be on the market in three to five years. The breeding is always focused on the development of new and improved cultivars, with promising experimentals having ocean-level salinity tolerance and improved multiple insect resistance.

A lawn/landscape cultivar has been identified and is being evaluated in Florida. A nematode assessment is being collaboratively investigated in South Carolina and Florida. The potential for enhancement of low-light intensity tolerance and subsequent manage-

Seashore paspalum will normally be grown in environments where salinity or poor water quality is an issue.

ment are under investigation, along with studies on irrigation scheduling and water uptake/use efficiency for paspalum.

This grass is an environmentally friendly grass with multiple uses and multiple stress tolerances. As the grass increases in acreage in end-use situations and is exposed to the challenges of Mother Nature, more information will be gleaned and translated into a refinement of management protocols for specific stress environments.

Ronny R. Duncan and R.N. Carrow are professors in turfgrass breeding and stress physiology in the University of Georgia's department of crop and soil sciences at the University's Griffin campus. Duncan has been working with developing grasses for multiple stress environments, including drought, acid soils, high and low temperatures, high-bulk density soils and salinity stresses. Carrow has spent his entire career in turfgrass research, with expertise in environmental and traffic stresses. They can be reached at rduncan@gaes.griffin.peachnet.edu, nespectively.



QUICK TIP

Get the best seed blends from a name you've trusted for years. **Contact Scotts** today to find out more about our new Double Eagle[™] seed blends or to sign up for an educational session in your area about Roundup Ready TM Creeping Bentgrass. Please call 937-644-7270 for more information.

REFERENCES

Liu, Z.W., R.L. Jarret, R.R. Duncan, and S. Kresovich. 1994. "Genetic relationships and variation among ecotypes of seashore paspalum (*Paspalum vaginatum*) determined by random amplified polymorphoric DNA markers." *Genome* 37:1011-1017.

Liu, Z.W., R.L. Jarret, S. Kresovich, and R.R. Duncan. 1995. "Characterization and analysis of simple sequence repeat (SSR) loci in seashore paspalum (*Paspalum vaginatum* Swartz)." *Theoretical Applied Genetics* 91:47-52.

Cardona, C.A., R.R. Duncan, and O. Lindstrom. 1997. "Low temperature tolerance assessment of paspalum." *Crop Science* 37:1283-1291.

Johnson, B. Jack and R.R. Duncan. 1997. "Tolerance of four seashore paspalum (Paspalum vaginatum) cultivars to postemergence herbicides." *Weed Technology* 11:689-692.

Davis, S.D., R.R. Duncan, and B.J. Johnson. 1997. "Suppression of seashore paspalum in bermudagrass with herbicides." *J. Environmental Horticulture* 15(4):187-190.

Huang, B., R.R. Duncan, and R.N. Carrow. 1997. "Drought resistance of seven warm-season turfgrasses under surface soil drying. I. Shoot response." Crop Science 37:1858-1863.

Huang, B., R.R. Duncan, and R.N. Carrow. 1997. "Drought resistance of seven warm season turfgrasses under surface soil drying. II. Root aspects." *Crop Science* 37:1863-1869.

Johnson, B. Jack and R.R. Duncan. 1998. "Tolerance of seashore paspalum cultivars to pre-emergent herbicides." J. Environmental Horticulture 16(2):76-78.

Johnson, B. Jack and R.R. Duncan. 1998. "Influence of herbicides on establishment of eight seashore paspalum cultivars." *J. Environmental Horticulture* 16(2):79-81.

Carrow, R.N. and R.R. Duncan. 1998. *Salt-Affected Turfgrass Sites: Assessment and Management*. Ann Arbor Press. Chelsea, Mich. 185 p.

Trenholm, L.E., R.R. Duncan, and R.N. Carrow. 1999. "Wear tolerance, shoot performance, and spectral reflectance of seashore paspalum and bermudagrass." *Crop Science* 39:1147-1153. Braman, S.K., R.R. Duncan, W.W. Hanna, and W.G. Hudson. 2000. "Evaluation of turfgrass for resistance to mole crickets (Orthoptera: Gryllotalpidae)." *HortScience* 35(4):665-668.

Trenholm, L.E., R.N. Carrow, and R.R. Duncan. 2000. "Mechanisms of wear tolerance in seashore paspalum and bermudagrass." *Crop Science* 40:1350-1357.

Duncan, R.R. and R.N. Carrow. 2000. Seashore Paspalum — The Environmental Turfgrass. Ann Arbor Press. Chelsea, Mich. 281 p.

Johnson, B. Jack and R.R. Duncan. 2001. "Effects of herbicide treatments on suppression of seashore paspalum (<u>Paspalum vaginatum</u>) in bermudagrass (<u>Cynodon</u> spp.)." Weed Technology 15:163-169.

Trenholm, L.E., R.N. Carrow, and R.R. Duncan. 2001. "Wear tolerance, growth, and quality of seashore paspalum in response to nitrogen and potassium." *HortScience* 36(4):780-783.

POPULAR MAGAZINE ARTICLES

Duncan, R.R. 1998. "Seashore paspalum herbicide management." USGA Green Section Record 36(2):17-19.

Carrow, R.N., R.R. Duncan, and M. Huck. 1999. "Treating the cause, not the symptoms: Irrigation water treatment for better infiltration." USGA Green Section Record 37(6):11-15.

Duncan, R.R., R.N. Carrow, and M. Huck. 2000. "Effective use of seawater irrigation on turfgrass." USGA Green Section Record 38(1):11-17.

Huck, M., R.N. Carrow, and R.R. Duncan. 2000. "Effluent water: Nightmare or dream come true." USGA Green Section Record 38(2):15-29.

Duncan, R.R., R.N. Carrow, and M. Huck. 2000. "Understanding water quality and guidelines to management." USGA Green Section Record 38(5):14-24.

Carrow, R.N., M. Huck, and R.R. Duncan. 2000. "Leaching for salinity management on turfgrass sites." USGA Green Section Record 38(6):15-24.



Seeds of Change.

Introducing a series of seed blends that produce the highest quality turf...from Scotts®/Landmark, the industry's most widely known and respected turf science expert. Double Eagle® brings you—

- Blends or mixtures that contain NTEP highly rated varieties
- Available in Platinum Tag® quality—the highest standard of purity in the industry
- Available in Premium Tag® quality a higher standard than Blue Tag certified
- Superior performance in any application
- Superior turf with excellent color

- Rapid establishment, tolerance to low mowing and excellent disease resistance
- Unmatched technical support. From now on, think Double Eagle. Because no other seed brand can benefit you more. Contact your local Scotts or Landmark distributor for more information or contact Scotts or Landmark at 937-644-7270 or 1-800-268-2379.



* Scotts Platinum Tag® is the highest standard of purity available—four times as stringent as Gold Tag sampling.

New Breeding Technology Speeds Innovations to Market

By Terrance P. Riordan

Throughout the short history of turfgrass breeding, the major objectives have been fairly consistent. For cultivars propagated vegetatively, the breeding objectives have been turfgrass quality, color, density, establishment vigor, sod strength and pest resistance. For cultivars that are propagated by seed, the breeding objectives also include seed yield, seed germination and seedling vigor in addition to the others.

It is interesting to study the National Turfgrass Evaluation Trial (NTEP) data to see how well turfgrass plant breeders have done in improving the various characteristics of the important species.

To evaluate the improvement, I looked at the NTEP final report data from the 1995 Kentucky bluegrass high-input trial. This report summarizes all the data that was taken on this trial from 1996 through 2000 at 29 locations throughout the United States. I've been involved with NTEP trials since the first one in the early 1980s and have developed a number of personal Kentucky bluegrass standards that can be used to compare to the current cultivars and experimentals that were included in this most recent trial.

This most important characteristic evaluated in all NTEP trials is turfgrass quality. This rating, along with all other ratings, is carried out using a 1 to 9 scale where 1 is a poor rating and 9 is outstanding.

The first evidence that plant breeders have made significant improvement is observing where certain cultivars, in this case my personal standards, rank in the trial. The standards I used and looked at in this trial and their rating, as well as their rank compared to other cultivars in the trials, respectively, are Midnight (6.4, 1), Glade (6.0, 23), Baron (5.5, 83) and Kenblue (4.7, 103). These cultivars — Midnight, Glade, Baron and Kenblue — represent my standards from the 1990s, 1980s 1970s and 1960s, respectively.

Midnight is an excellent cultivar and it has been at or near the top of the rankings since

its release. Glade and Baron are good cultivars and, in the first NTEP trials, would have been some of the more highly ranked cultivars. They were used in blends for years and are probably components for much golf course turf and lawns of the last 25 years. Kenblue is an example of a common, non-improved cultivar, and its low rating sets a base for minimum turfgrass quality.

To show the improvement that has been made since the 1990 NTEP trial, the rating and ranking for these same four cultivars in the 1990 trial were Midnight (6.2, 1), Glade (5.9, 7), Baron (5.5, 76) and Kenblue (4.6, 122). It's interesting that the ratings did not change much from the 1990 to 1995 trials, but the ranking for Glade and Baron both moved down. This seems to suggest that there are higher ranked cultivars and experimentals, and this is what we should observe if breeders continue to improve cultivars.

The data discussed is the overall mean for the 29 locations over five years. Therefore, small differences are significant as indicated the lowest statistical difference (LSD) value of 0.1 indicates. Midnight, which I use as a personal standard, is still good in the 1995 trial, but there are other cultivars equally good.

In summary, we have more Kentucky bluegrasses with excellent turfgrass quality. Remember, however, that the overall mean score only indicates how broad-based the adaptation and performance is for a cultivar. You should look at all the turfgrass quality data by state and by region to determine which cultivars you should select for your blend or mixture.

Genetic color

Genetic color is another important characteristic where plant breeders have made improvements. In the 1990 NTEP trial, Midnight had the best color (7.5) and ranking (1) for genetic color. Blacksburg, Ascot and two other cultivars not included in the 1995 trial were rated 7.1 and ranked No. 2 for genetic color.

In the 1995 trial, Midnight is still rated and



QUICK TIP

Jacobsen, maker of the new, super lightweight 5-gang fairway mower, the Super LF-1880, is committed to customer education and support and is pleased to bring you this edition of *TurfGrass Trends*.

Call 888-922-8873 for the nearest Jacobsen dealer or visit our Web site at www.textronturf.com. ranked well (7.8, 3), but Moonlight (8.0, 1), Total Eclipse (7.8, 2) and an experimental VB 16015 (7.8, 4) are as good or better. Also, there are another 18 cultivars and experimentals that have a better genetic color than Ascot, the widely used cultivar in the 1990 trial. Genetic color is an easy characteristic to observe and measure, and it's obvious improvements were made.

Other areas of improvement relate to the tolerance to pests and other stresses. A review of data taken at various test sites shows that improvements have been made for a number of the problems of Kentucky bluegrass. Summer patch is a significant problem in bluegrass, and improvements in resistance to this disease can be used as an example of improvements in the resistance to other diseases. In the 1991, NTEP trial, Midnight, the highest ranked of my standards, received an average 7.5 rating, but there were 30 cultivars and experimentals that rated higher. However, the LSD value for this characteristic was 1.5 (summer patch is a much harder characteristic to evaluate), and thus Midnight was in the top-ranked statistical group.

The other three standards, Glade (7.3), Baron (6.8) and Kenblue (6.3), all ranked in the lower half of the trial. In the 1995 trial, the rating and ranking were fairly comparable: Midnight (7.8, 18), Glade (7.4, 36), Baron (6.9, 67) and Kenblue (6.1, 90). With more, and probably better, data taken, the LSD value was a lower .8. In the 1990 trial, although ratings were slightly higher, there were only a few cultivars and experimentals than were included in the 1995 trial, making it slightly more difficult to gauge improvement.

The new, higher-rated cultivars in the 1995 trial were Apollo, Princeton, Unique, Platini, Baritone, Showcase and Unique. Although several of these new cultivars have shown excellent turfgrass quality, it will be interesting to see if their resistance to summer patch continues.

Billbugs, drought

Two other important characteristics are billbug tolerance and drought tolerance. Midnight has fairly good billbug tolerance. In evaluations at three locations, it had a rating of 7.3 and was the eighth best cultivar. Glade (6.2), Baron (5.8) and Kenblue (5.9) were only average in performance.

Several new experimentals (ZPS-2183 and PST-P46) and cultivars (Bartitia, Blackstone, Moonlight, Ascot and North Star) were rated above Midnight and show potential improvement in this characteristic. This is important because the amount of pesticide can be reduced each time a plant breeder incorporates tolerance or resistance to a turfgrass pest.

Drought tolerance was evaluated at three potentially drier locations — Kansas, Minnesota and Utah — in the 1995 trial. Midnight was the best of my standards with a rating of (6.1,16), and the other standards had the following ratings and rankings, respectively: Glade (5.1, 42), Baron (4.0, 91) and Kenblue (4.7, 63). As water becomes a more precious natural resource and alternative species are considered that will conserve water, drought tolerance in Kentucky bluegrass becomes important. Even thought Midnight, Glade and Baron are good cultivars with excellent turfgrass quality, obviously they are not particularly tolerant of drought conditions. However, the performance of Unique (7.2), Apollo (7.2), Brilliant (7.1) and Showcase (7.1) show improvements have been made and will be made in the future. I hope I've shown that turfgrass breeders have made significant progress over the last 10 to 20 years in Kentucky bluegrass.

Other varieties

Equally significant improvements have been made in tall fescue, perennial ryegrass, creeping bentgrass, bermudagrass, zoysiagrass and buffalograss. Improvements have been made across the board in turfgrass quality, genetic color, pest tolerance, drought tolerance and almost every other characteristic that relates to the use of the various turfgrass species.

We now have better performing species and cultivars that have greater sod strength, wear tolerance and establishment vigor. It's possible that we could continue to carry out conventional breeding work in the future, but breeders now have new tools and the potential for improvements is almost unlimited.

Biotechnology

Let's look briefly how biotechnology will affect those of us working with turfgrasses.

For example, if we make a turfgrass more disease or insect resistant, we will not need to apply as much pesticide to control the problems. Another reason biotechnology is being considered for use in the turfgrasses is new cultivars can be protected by a patent. Therefore, the company that invests in biotechnology will be rewarded. Another reason that we are using biotechnology is that we now have the tools required to transfer a gene from one organism to another.

Years of research using agronomic crops moved science to the point where it is possible to do in a laboratory in a few months what it took breeders years to do, if it could be done at all. The potential improvements that can be made using the tools of biotechnology include improved color, slower growth, insect and disease resistance, drought and heat tolerance, cold tolerance, and finally Round-Up resistance, the characteristic we hear the most about.

What the risks are

Are there risks to this technology we should be concerned about? In my work with buffalograss and Round-Up resistance, I have thought about this a great deal. First of all, I don't think we're changing the species enough to have a significant ecological effect. Adding Round-Up resistance has no more ecological effect than improving color, density or quality using conventional breeding procedures. It's probably more of a factor when a breeder develops a cultivar that has increased vigor or rate of spread than making it Round-Up resistant.

This article demonstrates some of the progress that has been made over the past 25 years with turfgrasses using conventional

REFERENCES

T16

National Kentucky Bluegrass Test – 1995 (Medium/High Input) Final Report 1996-2000. 2001. NTEP No. 01-12, pp 1-169. National Turfgrass Evaluation Program.

National Kentucky Bluegrass Test – 1990 (Medium/High Input) Final Report 1991-1995. 1996. NTEP No. 96-11, *www.ntep.org.* National Turfgrass Evaluation Program.

Midnight, Glade, Baron and Kenblue represent standards from the 1990's, 1980's 1970's and 1960's, respectively. They are also included in the NTEP Trials.

plant breeding procedures. I have tried to show that biotechnology is going to allow us to continue making progress at a more rapid rate.

Terry Riordan is a professor in the agronomy and horticulture department at the University of Nebraska. He has been a turfgrass breeder his entire career, including eight years for the Scotts Co. For the last 16 years he focused on buffalograss and eight turf-type cultivars have been released from the program. He can be reached at triordan@unl.edu.

TURFGRASS TRENDS

SECTION STAFF Managing Editor Curt Harler 440-238-4556; 440-238-4116 (fax) curt@curtharler.com

Golfdom Staff Contact Frank H. Andorka Jr. 440-891-2708; 440-891-2675 (fax) fandorka@advanstar.com

Online Editor Lynne Brakeman 440-826-2869; 440-891-2675 (fax) Ibrakeman@advanstar.com

Senior Science Editor Dr. Karl Danneberger 614-292-8491; 614-292-3505 (fax) danneberger.1@osu.edu Production Manager Jill Hood 218-723-9129; 218/723-9223 (fax) jhood@advanstar.com

Art Director Lisa Lehman 440-891-2785; 440-891-2675 (fax) Ilehman@advanstar.com

Publisher Patrick Jones 440-891-2786; 440-891-2675 (fax) pjones@advanstar.com

Group Publisher John Payne 440-891-3126; 440-891-2675 (fax) *jpayne@advanstar.com*

Corporate & Editorial Office 7500 Old Oak Blvd. Cleveland, OH 44130-3369

FIELD ADVISORS

Rob Anthony Southern Methodist University J. Douglas Barberry Turf Producers International

Agronomist F. Dan Dinelli North Shore CC

Merrill J. Frank Columbia CC Michael Heacock

MRH Turf Services Paul B. Latshaw Oak Hill CC

Kevin Morris National Turfgrass Evaluation Program

EDITORIAL REVIEW BOARD

Dr. A.J. Powell University of Kentucky Dr. Eliot C. Roberts Rosehall Associates Dr. Garald Horst University of Nebraska Dr. Eric Nelson Cornell University Dr. Keith Karnok University of Georgia

CONTACT US: Editorial: 440-238-4556 Web site: www.turfgrasstrends.com Sean Remington Green Valley CC Ken Schwark Roddy Ranch GC Matt Shaffer Merion GC Wayne Horman The Scotts Co. Mike Daly Bayer Corp. David Irmen The Andersons Ralph Sylvester Textron

Dr. Richard Hull University of Rhode Island Dr. Vic Gibeautt University of California Dr. Pat Vittum University of Massachusetts Dr. Rick Brandenburg NC State University

Receive FREE information on products and services advertised in this issue. Visit our web site: www.golfdom.com, click LeadNet Product Info, or FAX to 1-413-637-4343.

0 101	NAME (please p	print)									JOB T	TLE .	_				-		
Golfdom	FIRM																		
UUIUUIII	CITY								TE				710						
MAY 2002		ome address? O Yes						_51A	(IE			_	_ 21P	-	-				-
This card is void after July 15, 2002	PHONE ()	~	140				FAX	())									
AN ADVANSTAR @ PUBLICATION 9202 Advanstar Communications Inc. All rights reserved.	E-MAIL ADDRE												_						
I would like to receive GOLFDOM free each month	h: 🔿 Yes	O no	4. If			for	a golf	f cour	rse, ho	ow ma	any h	oles	are	on y	our o	ours	e?		
Signature		Date	32																
1. My primary business at this location is: (fi	II in ONE only		33 (
GOLF COURSES			34 (
01 O 10 Daily Fee/Public								speci											
02 20 Semi-Private 03 30 Private			Plea	se s	end	Golf	dom	to the	e follo	wing	peop	le at	my o	orga	nizat	tion:			
04 O 40 Resort																			
05 O 50 City/State/Municipal			Nam	ie	_	_		-	_										
06 O 55 Other Golf Courses (please specify))		Title																
07 O 60 Golf Course Architect			The			-			1	-								_	
08 O 70 Golf Course Developer			Nam	ie .															
09 90 Golf Course Builder 10 105 University/College																			-
11 0115 Distributor/Manufacturer/Consultant			Title	_	_								_	_		_		_	
12 0 100 Others Allied to the Field (please sp									tain cust										
2. Which of the following best describes you		ONE only)							ties who do not v										
13 O 10 Golf Course Superintendent			parties	s for r	narketi	ng pur	poses,	call 88	8-527-70	08 betw	reen th	e hour	s of 7	:30 ar	n.and	5:00 pr	m and	follo	w the
14 O 15 Assistant Superintendent			instruc	tions t	lo remo	ive you	r name	from Ac	dvanstar	s lists, o	r indical	te so bi	elow.						1
15 0 25 Owner/Management Company Exec	utive		10000	1243	2003	-	Conception in the	No.	STREET	1000	No. of Concession, Name	1000	1000	-	-	Other Design	-		
16 30 General Manager			101	113	125	137	149	161 1	73 18	5 197	209	221	233	245	257	269	281	293	305
17 35 Director of Golf 18 70 Green Chairman			102	114	126	138	150	162 1	174 18	6 198	210	222	234	246	258	270	282	294	306
19 45 Club President				0.02			0.20	1.7.7.	175 18		1.000			247	259	271	283	295	307
20 75 Builder/Developer									176 18					100.00	225,00	272		296	
21 0 55 Architect/Engineer			105						177 18									297	222
22 0 60 Research Professional			106						178 19						262			298	
23 0 65 Other Titled Personnel (please speci		- Andrewski - A	107						179 19 180 19						263	1000		299 300	-
3. What is your facility's annual maintenance			108						181 19									300	
24 A More than \$2 Million 28 E	= \$300,001-\$50	0,000							182 19							((((((((((((((((((((302	
25 B \$1,000,001-\$2 Million 29 F 26 C \$750,001-\$1 Million 30 0	- \$150,001-\$30	50,000							183 19										
26 C \$750,001-\$1 Million 30 C 27 D \$500,001-\$750,000			112	124	136	148	160	172 1	184 19	6 208	220	232	244	256	268	280	292	304	



Golfdom Advanstar communications inc PO BOX 5129 PITTSFIELD MA 01203-9392

Illuurillahilluurihduurihduuhduulli

Receive FREE information on products and services advertised in this issue. Visit our web site: www.golfdom.com, click LeadNet Product Info, or FAX to 1-413-637-4343.

				NO POSTAGE NECESSARY IF MAILED IN THE UNITED STATES
BUSINE	PERMIT NO 950-024	MAIL PITTSFIELD MA	1.	
POSTAGE	E WILL BE PAID BY ADDRES	SEE		
Co	olfdor	n		
u	JIUUI	11		
ADVANS PO BOX	STAR COMMUNICAT 5129	TIONS INC		

Illinindhillinidhhandhhandhhadli

Colfdom	NAME (please print) FIRM																		
Golfdom	ADDRESS*																		
	CITY						S	TATE					ZIP	0					
MAY 2002 This card is void after July 15, 2002	*Is this your home address? O Yes PHONE ()	0	No				FA	AX ()_									
AN ADVANSTAR PUBLICATION 2002 Advanstar Communications Inc. All rights reserved.	E-MAIL ADDRESS																		
I would like to receive GOLFDOM free each month Signature	Date	4. If 31 32 33 34 35	O A B O O D	9 18										on y	our	cour	se?		
01 10 Daily Fee/Public 02 20 Semi-Private 03 30 Private 04 40 Resort 05 50 City/State/Municipal		Plea	ise s	end	Golf	dom	to t	he fo	ollow	ing	peop	ole at	t my	-					
06 O 55 Other Golf Courses (please specify)_		Title																	
07 60 Golf Course Architect 08 70 Golf Course Developer																			
09 O 90 Golf Course Builder		Nam	ne _	-	-	-	-		-	-				-		-			
10 0105 University/College 11 0115 Distributor/Manufacturer/Consultant		Title				_		_		_	_	_		_		_	_	_	
12 100 Others Allied to the Field (please spe 2. Which of the following best describes your 13 10 Golf Course Superintendent 14 15 Assistant Superintendent 15 25 Owner/Management Company Execut	title? (fill in ONE only)	bers & may partie	k e-ma be of s for i	il addre interes	esses) at to y ing pu	to third ou. If rposes,	parties you do call 8	who w not 888-52	wish to want 7-7008	promo Advans betw	te rele star to een th	make make	as cus oducts your rs of elow.	, servia contac	ces and ct info	d other mation	oppor	tunities lable t	s which to third
16 30 General Manager		101	113	125	137	149	161	173	185	197	209	221	233	245	257	269	281	293	305
17 35 Director of Golf 18 70 Green Chairman		102	114	126	138	150	162	174	186	198	210	222	234	246	258	270	282		306
19 45 Club President		2.2.3		127 128											259 260	271 272		295 296	
20 75 Builder/Developer 21 55 Architect/Engineer				129	1.1.1.1.72			- 33.0	-3.772						261	273	285	297	0.00
22 60 Research Professional					1000	1.20							238						310
23 0 65 Other Titled Personnel (please specify				131 132										251 252		275 276	287 288	299 300	311 312
3. What is your facility's annual maintenance 24		109	121	133	145	157	169	181	193	205	217	229	241	253		222010		301	
25 B \$1,000,001-\$2 Million 29 F													242			278		302	
26 C \$750,001-\$1 Million 30 G 27 D \$500,001-\$750,000	Less than \$150,000												243 244						315 316

PITTSFIELD MA 01203-9392