

Ninth hole, Del Mar CC; Joe Lee, architect

# "Seaside II Has Success Written All Over It."

I resodded high stress areas in my PennLinks fairways with Seaside II nearly a year ago, and I am very pleased with its performance. I selected Seaside II with improved dollar spot disease resistance and salt tolerance to address our two major turf challenges; the coastal influence and potential sodium buildup from irrigation. I find Seaside II a strong ally to our PennLinks fairways, and in the future, we will slit seed with Seaside II, where needed, to enhance turf quality.

Our bentgrass fairways make Del Mar Country Club unique to southern California, and spares us overseeding bermudagrass every winter season. Seaside II complements our PennLinks greens and tees, too.

Seaside II has success written all over it. - David Major

The 'Penn Pals': Penncross, Penneagle, PennLinks, PennWay Blend, PennTrio Blend, NEW Penn A-1, A-2, A-4, G-1, G-6 and Seaside II

Write or call today for your FREE copy of 'The New Penn Pals' booklet, or 15 minute video with Dr. Joe Duich speaking on new 'Penn Pals' maintenance.

#### Tee-2-Green Corp.

PO Box 250 Hubbard, OR 97032 USA 800-547-0255 503-651-2130 FAX 503-651-2351

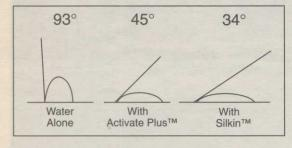
#### **Using Adjuvants In Your Plant Protection Program**

Here's how adjuvants can improve the performance and coverage of your plant protection product applications.

Using adjuvants in your turf management program can help you improve plant protection product performance. They can even make the difference between peak and poor performance. The starting point is to find the right adjuvant for the job. The most commonly used adjuvants for turf are: wetting agents; spreader/stickers; spreader/activators; sticking agents, and buffering and compatibility agents.

#### **Wetting Agents**

If you've been making thorough herbicide, fungicide and insecticide applications but still aren't getting the control you expect, your plant protection product may not be penetrating plant tissue surfaces. This reduces control and leaves spray residue susceptible to wash-off. The wetting agent Riverside® Silkin™ helps sprays penetrate plant tissue quicker for improved overall performance.



The wetting agent Riverside Silkin and spreader/ activator Riverside Activate Plus™ reduce surface tension of spray so that it forms "flatter" droplets, improving coverage and absorption.

#### Spreader/Stickers

Good control in some areas and poor control in others could mean drift and wash-off are taking their toll on spray performance. During application, spray droplet size varies, reducing adhesion and causing spray to miss the target. To improve coverage and adhesion, use the spreader/sticker Riverside Complex™. It adjusts droplet size for better performance, even under adverse conditions. By reducing surface tension in the spray droplet and keeping the spray mixture suspended, Complex can dramatically improve the efficiency of herbicides, fungicides and insecticides.

#### Spreader/Activators

Droplet size varies during applications, making retention and distribution more difficult. Spreader/activators work in much the same way wetting agents do. They deliver more uniform droplet distribution, quicker wetting and increased spray retention on leaf and stem surfaces when used with herbicides, fungicides and insecticides.

The spreader/activator Riverside Activate Plus improves performance and efficiency by moving the spray into plant tissue more quickly. By speeding up penetration, you get increased pest control.

#### **Sticking Agents**

Contact herbicides, and non-systemic fungicides and insecticides can sometimes be washed away by rain, irrigation or even dew. Plant protection product sprays are also affected by drift. The sticking agent Riverside Plex® helps plant protection products penetrate the vegetation canopy and stick to plant tissue. That also helps control drift. Using

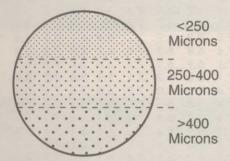


# Riverside Adjuvants Adjuvants Maximize Your Pest Control.

S E M E N I

Plex will help you make applications that will last longer, even in wet conditions.

#### **Approximate Actual Size**



Spray droplets under 250 microns are susceptible to drift and poor coverage. Using Riverside Plex or the spreader/sticker Riverside Complex to control droplet size effectively controls drift and

improves coverage. Both maintain droplet size near 400 microns, ideal for the best application.

#### **Buffering and Compatibility Agents**

If you're not getting the control you want but have followed label directions to the letter, it could be a pH problem in your tank mix. The buffering agent Riverside Combine® will help you correct the pH level for maximum performance from your spray mixture. If you're unsure of your pH level, use a pH test kit or, if you don't have one, contact your Terra representative.

#### Combine® pH use chart.

	Starting pH			
	9	8	7	6
五 8	2	0	0	0
	4	2	0	0
esired 7 6 6	16	12	8	0
5	20	16	12	8
Oz/100 gal. water				

A chart like this one makes it easy to adjust pH level for optimum results. For example, if your desired pH is 7 and your starting pH is 9, you would need to mix 4 ounces of Combine per 100 gallons of water to get the proper pH.

In addition to buffering, Combine also works as a compatibility agent. The compatibility agent Combine should be used when: more than one plant protection product is included in a tank mix; when tank mixing different formulations like wettable powders and liquids; or when applying micronutrients or plant protection products with fertilizer. Also, Combine improves spray mix stability and dispersion.

To see if a compatibility agent will help your tank mix, try the jar test. Fill two quart jars each with a pint of water or carrier. Use the same source and temperature as you would in your actual tank mix. Mark one jar "with" and one "without." Add 1/4 teaspoon of Riverside Combine to the jar marked "with" and shake it gently for 5-10 seconds. Add the plant protection product(s) to both jars in the proper volume and sequence according to the label directions. Shake gently before adding each new product. Wait 5-10 minutes. Check both jars. If no gels, sludge, flakes or other irregularities are present, the mix is compatible.

If the jar marked "with" is compatible and the jar marked "without" isn't, a compatibility agent should be added to your tank mix. If the jar marked "with" isn't compatible, the tank mix shouldn't be used.

Wait 30 minutes. If the mixture separates but readily mixes again, the tank mix can be used with proper agitation.

#### **Adjuvants Pay Off**

Overall, adjuvants can help you protect the investment you make in plant protection products by making them more effective. Whether you're using wetting agents, spreader/stickers, spreader/activators, sticking agents, buffering and compatibility agents or all five, they can help you overcome some of the common problems faced by turf professionals.

For more technical information on adjuvants, contact your nearest Terra Professional Products representative.





Get maximum plant protection product performance with Riverside® adjuvants. They make spray mixes work harder, perform better and control more.

Adjuvants help you get the most out of your program and protect your plant protection product investment at the same


time. Riverside adjuvants make the difference between a good job and a great job. Use them with your spray applications to maximize performance.



Terra International, Inc. P.O. Box 6000 Sioux City, Iowa 51102 1-800-831-1002

### Golf Course News

announces:



# PUBLIC GOLF FORUM

A NATIONAL BUSINESS CONFERENCE AND EXPO FOR SUPERINTENDENTS, OWNERS, MANAGERS, AND DEVELOPERS OF PUBLIC-ACCESS GOLF FACILITIES

OCTOBER.

#### MARRIOTT'S LINCOLNSHIRE RESORT LINCOLNSHIRE IL

#### No other conference brings together the leaders of public-access golf like the **Public Golf Forum**

- Tap a wealth of information at conference sessions presented by an impressive list of top-notch industry speakers
- · Choose from sessions on Maintenance, Development, Management, and Marketing to discover new approaches and confirm current ones during a packed schedule of educational sessions
- Compare notes with other golf industry professionals from around the country at Birds-of-a-Feather Sessions—a special event for networking
- Test and compare products and services from leading golf course suppliers at the vendor showcase—your chance to talk with key suppliers about your needs
- Convenient location in the heart of public-access golf—an easy drive or quick flight-20 minutes to Chicago's O'Hare
- Bring the whole management team. This is a great chance for everyone who makes decisions at your course to find key products and services, learn ways to increase efficiencies, cut costs, do more with less-without sacrificing quality.

#### sponsored by

THE NEWSPAPER FOR THE GOLF COURSE INDUSTRY



Name

Phone

Company Address City \_\_

Public Golf Forum, PO Box 997, 38 Lafayette St., Yarmouth, ME 04096 or fax to: 207-846-0657

Send me more information on attending the Public Golf Forum I am interested in exhibiting at the Public Golf Forum

Title\_

\_ Zip \_ Fax

# FROM THE DESK OF HAL PHILLIPS

GOLF COURSE

As a reader of Golf Course News, it's no secret that publicaccess golf courses have been the focus of a lot of attention in our pages over the past few years. The reason is simple: Your courses are growing in numbers, your facilities are expanding to meet demand and competition, and your role in the golf industry is taking on added impor-


Let's face facts. Public-access golf facilities represent 70%

That's why Golf Course News is sponsoring the Public Golf Forum—to help you meet the business challenges you face every day. It's an educational conference but even more, a chance to connect with your peers and colleagues, exchange information, solve your problems, and meet with vendors who can help your business grow.

Circle the dates on your calendar and plan now to attend the Public Golf Forum.

Hal Phillips, Editor

P.O. Box 997 • 38 Lafayette Street • Yarmouth, ME 04096 • (207) 846-0600 • Fax (207) 846-0657



### Like Jack Is Just Another Golfer.

Some things stand alone. Like winning 20 Major titles.

100 tournament victories worldwide. Golfer of the Century.

Of the millions of golfers to play the game, there is only one Jack Nicklaus.

E-Z-GO stands alone, too. Since 1954, E-Z-GO has produced the world's finest golf cars. No one has made golf cars longer, or better. That's why more golf courses feature E-Z-GO than any other manufacturer – worldwide.

When it comes to innovation, longevity, and great performance,

E-Z-GO has dominated golf for over 40 years. Sound familiar, Jack?



THE #1 GOLF CAR IN THE WORLD.







## The Dragon Awakens...

Golf World Exhibitions are proud to announce, on behalf of the global golf industry, the first ever international golf exhibition to be held in mainland China.

China, with its population of 1.2 billion people, was chosen as the host country as a direct consequence of mounting pressure and desire from the industry to effectively cultivate, develop and serve what promises to become the world's largest golf market within 10 years.

Shanghai, China's most affluent of cities, has a population of 14.8 million people - 5 times that of Singapore. It is the business capital of the country with the fastest growing economy in the world. Currently there are 23 million people to every golf course.

It is no wonder names such as Arnold Palmer, Gary Player, Jack Nicklaus, JMP, Nelson Wright Haworth, Pacific Golf, Robert Trent Jones Jnr, Toro, and an overwhelming majority of the 150 international companies that were represented in the inaugural Hong Kong event, will be exhibiting in Shanghai, 20-23 October 1996.

"Only high standards in the design, development, management and operation of new golf projects in China can guarantee a success." Anders Chan, Chairman, Golden Lake Golf Club, Nanhai, China.

The 2nd International Hong Kong & China Golf Exhibition

Shanghai International Exhibition Centre 20 - 23 October 1996 This is *your* exclusive chance to join the international golf industry in developing what promises to become the world's greatest golf market.

The Dragon Awakens . . .

To secure your place in golf exhibition history, immediately contact . . .

GOLF WORLD EXHIBITIONS
(A division of Golf Media Group)

36 Kings Park Road West Perth 6005 WESTERN AUSTRALIA

Telephone: +61 +9 322 3222 Facsimile: +61 +9 321 6461

> "We are the best at what we do because golf is all we do"



# The beautiful cut is easy to see. The clippings, however, are another story.



New Mulcherizer<sup>™</sup> decks make our Turfcats<sup>®</sup> more productive and

versatile than ever. They not only cut grass, they also cut and recut leaves and clippings before

forcing them into the turf. Even in heavy

grass, a dual-action flap smoothes and

spreads clippings evenly without

windrowing. Choose

60" or 72" widths. Or

get the 60" fine-cut flail deck that cuts, mulches, breaks up aeration cores and more. And with the new 45 hp gas or 23 and 28 hp diesel Turfcats, you'll have power to spare. Ask your Jacobsen distributor for a demonstration today.

THE PROFESSIONAL'S CHOICE ON TURF.



Jacobsen Division of Textron Inc.

J-37-5L