

Bubble level a multipurpose wunderkind on the course

By KEVIN ROSS

n today's fast-paced world of high-technology, highpriced gizmos, some very inexpensive items can still be of value. One of my favorites, with a mere \$3 to \$5 price tag is the 360-degree bubble level.

I started using this device years ago when I challenged my assistant at that time, Glenn White (now superintendent at Campbell Scottish Highlands in New Hampshire) to make sure the irrigation heads he was working on were "perfectly level." After completing the job and informing me they were perfect, I came up with the idea

to check them with a bubble level. Using the level, we found not one head was perfect but



ON THE GREEN

standard tool whenever installing or leveling irrigation heads. With this

level as a


all were close.

Since that day,

we decided to

use the bubble

device, you can have your heads absolutely perfect for maximum operational effi-



Stock finish is powder coated Hunter Green paint. Other colors are available in baked enamel finish.

Kevin Ross' 360-degree level.

Rugged steel, channel iron frames formed to a tested 'No-Tip" design.


You Provide the Setting. We'll Provide the Seating.

...comfortable, durable, affordable seating that looks great anywhere on your course. And, like every Par Aide product, this 6' bench comes with a reputation - one that assures you only the very best materials are used. Take a close look: fine craftsmanship is evident everywhere. Like the hand finished welds on the steel channel iron frames...the pre-drilled,

self locking holes in the slats. And a smooth sanded, snag-free finish in your

choice of two woods. Add to this the fact that you can assemble the whole thing in just ten minutes and you've got a rugged, yet light-weight bench with a tested, non-tip design that will give many years of low maintenance service. Just like Par Aide's other quality products, this new "Park Bench" has already proven itself to areens committees, course

members and superintendents alike when it comes to working within budgets.



If you prefer...order just this frame kit and supply your own lumber. Everything else, right down to the nuts & bolts, is included. ciency. Some heads that are on severe slopes may have to be compensated slightly, but in most cases, it can be used for the majority of heads. This tool can be used for

many other purposes as well: • What about putting it on top of your spray tank to make sure it's level so you can fill to the proper amount?

· What about leveling posts and stakes? Just put it on the top and you're all set (as long as the top is square).

• Do you know if you have level spots on greens for accurate Stimpmeter readings? Just get a 2- by 2-foot piece of plywood, lay it on the green and put the bubble level on the plywood. I'll bet not many of us do have truly level spots.

• Some golf course construction companies use a large (12inch diameter) bubble level as a quick way to measure the slope of a green. They have calculated the movement of the bubble to correspond to the surface slope.

• Some golf supply companies have installed a bubble level in the handle of cup cutters to aid in cutting a straight pin.

Whatever the use, I'm sure this device can become very valuable in your toolbox.

If you decide to use it as part of your irrigation maintenance, first extend the challenge to your irrigation technician to level a couple of heads without it. Then check his work with the level. I think you will find you can have some good fun with this challenge.


A Golf Course News Advisory Committee member, Kevin Ross is director of golf course management at Coun try Club of the Rockies in Edwards, Colo.

Dougherty wins Pa. presidency

LANCASTER, Pa. - John Dougherty of Overlook Golf Club here has been elected president of the Central Pennsylvania Golf Course Superintendents Association, succeeding Samuel R. Snyder of Hercules Country Club in Harrisburg.

Dougherty will serve alongside Vice President H. Jim Loke of Bent Creek Country Club in Lititz and Secretary/Treasurer John Gehman of Butter Valley Golf Port in Bally.

The board of directors includes Daniel Achenbach of Foxchase Golf Club in Stevens, W. Richard Kauffman of Village of Old Hickory Golf Course in New Holland, Melvan Leaver of Brookside Country Club in Macungie, Terry Morgan of White Rock Inc. in Fayetteville, Thomas Ocepek of Heidelberg Country Club in Bernville and Ted Zabrenski of Brookside Country Club in Pottstown.



Choose from premium, straight grain oak or fir seat boards; impeccably finished and pre-drilled for easy assembly.

Elegant to look at. A luxury to sit upon. And best of all...very easy on your budget! Benefits only a Par Aide bench can offer.

Par Aide Products Co. • 3565 Hoffman Rd. East • St Paul, MN 55110 • FAX: 612-779-9854 • VOICE: 612-779-9851

CIRCLE #131/GCSAA BOOTH #3649